Overflow: Multi-Site Aware Big Data Management for Scientific Workflows on Clouds

M.Sravanthi¹, M.Padmavathamma²

¹Student, MCA, Ph.D., Dept. of Computer Sciences, SVU College of Cm & Cs, SV University, Tirupati ²Professor&BOS Chair Person, Dept. of Computer Science, SVU College of Cm&Cs, SV University, Tirupati

Abstract- The global deployment of cloud datacenters is enabling large scale scientific workflows to improve performance and deliver fast responses. This unprecedented geographical distribution of the computation is doubled by an increase in the scale of the data handled by such applications, bringing new challenges related to the efficient data management across sites. High throughput, low latencies or costrelated trade-offs are just a few concerns for both cloud providers and users when it comes to handling data across datacenters. Existing solutions are limited to cloud-provided storage, which offers low performance based on rigid cost schemes. In turn, workflow engines need to improvise substitutes, achieving performance at the cost of complex system configurations, maintenance overheads, reduced reliability and reusability. In this paper, we introduce OverFlow, a uniform data management system for scientific workflows running across geographically distributed sites, aiming to reap economic benefits from this geo-diversity. Our solution is environment-aware, as it monitors and models the global cloud infrastructure, offering high and predictable data handling performance for transfer cost and time, within and across sites. OverFlow proposes a set of pluggable services, grouped in a data scientist cloud kit. They provide the applications with the possibility to monitor the underlying infrastructure, to exploit smart data compression, deduplication and georeplication, to evaluate data management costs, to set a tradeoff between money and time, and optimize the transfer strategy accordingly. The system was validated on the Microsoft Azure cloud across its 6 EU and US datacenters. The experiments were conducted on hundreds of nodes using synthetic benchmarks and real-life bio-informatics applications (A-Brain, BLAST). The results show that our system is able to model accurately the cloud performance and to leverage this for efficient data dissemination, being able to reduce the monetary costs and transfer time by up to three times.

Index Terms- Big Data, scientific workflows, cloud computing, geographically distributed, data management

1. INTRODUCTION

WITH their globally distributed datacenters, cloud infra-structures enable the rapid development of large scale applications. Examples of such applications running as cloud services across sites range from office collaborative tools (Microsoft Office 365, Google Drive), search engines (Bing, Google), global stock market analysis tools to enter-tainment services (e.g., sport events broadcasting, massively parallel games, news mining) and scientific workflows [1]. Most of these applications are deployed on multiple sites to leverage proximity to users through content delivery net-works. Besides serving the local client requests, these serv-ices need to maintain a global coherence for mining queries, maintenance or monitoring operations, that require large data movements. To enable this Big Data processing, cloud providers have set up multiple datacenters at different geo-graphical locations. In this context, sharing, disseminating

R. Tudoran is with the INRIA / ENS Rennes, France. E-mail: radu.tudoran@hotmail.com.

A. Costan is with the IRISA / INSA Rennes, France. E-mail: alexandru.costan@irisa.fr.

G. Antoniu is with the Inria Bretagne Atlantique, Rennes, France. E-mail: gabriel.antoniu@inria.fr.

Manuscript received 14 Aug. 2014; revised 9 Apr. 2015; accepted 5 May 2015. Date of publication 2 June 2015; date of current version 2 Mar. 2016. Recommended for acceptance by K. Keahey, I. Raicu, K. Chard, B. Nicolae. For information on obtaining reprints of this article, please send e-mail to: reprints@ieee.org, and reference the Digital Object Identifier below. Digital Object Identifier no.

10.1109/TCC.2015.2440254and analyzing the data sets results in frequent large-scale data movements across widely distributed sites. The targeted applications are compute intensive, for which moving the processing close to data is rather expensive (e.g., genome mapping, physics simulations), or simply needing large-scale end-to-end data movements (e.g., organizations oper-ating several datacenters and running regular backup and replication between sites, applications collecting data from remote sensors, etc.). In all cases, the cost savings (mainly computation-related) should offset the significant inter-site distance (network costs). Studies show that the inter-data-center traffic is expected to triple in the following years [2],[3]. Yet, the existing cloud data management services typi-cally lack mechanisms for dynamically coordinating trans-fers among different datacenters in order to achieve reasonable QoS levels and optimize the cost-performance. Being able to effectively use the underlying storage and net-work resources has thus become critical for wide-area data movements as well as for federated cloud settings.

This geographical distribution of computation increasingly important for scientific discovery. In fact, many Big Data scientific workloads enable nowadays the partitioning of their input data. This allows to perform most of the processing independently on the data partitions across different sites and then to aggregate the results in a final phase. In some of the largest scenarios, the data sets are already partitioned for storage across multiple sites, which simplifies the task of preparing and launching a geo-graphical-distributed processing. Among the notorious examples we recall the 40 PB/year data that is being gener-ated by the CERN LHC. The volume overpasses single site or single institution capacity to store or process, requiring an infrastructure that spans over multiple sites. This was the case for the Higgs boson discovery, for which the proc-essing was extended to the Google cloud infrastructure [4]. Accelerating the process of understanding data by partition-ing the computation across sites has proven effective also in other areas such as solving bio-informatics problems [5]. Such workloads typically involve a huge number of statisti-cal tests for asserting potential significant region of interests (e.g., links between brain regions and genes). This process-ing has proven to benefit greatly from a distribution across sites. Besides the need for additional compute resources, applications have to comply with several cloud providers requirements, which force them to be deployed on geo-graphically distributed sites. For instance, in the Azure cloud, there is a limit of 300 cores allocated to a user within a datacenter, for load balancing purposes; any application requiring more compute power will be eventually distrib-uted across several sites

More generally, a large class of such scientific applica-tions can be expressed as workflows, by describing the relationship between individual computational tasks and their input and output data in Unlike declarative way. tightly-coupled (e.g., applications MPI-based) communi-cating directly via the network, workflow tasks exchange data through files. Currently, the workflow data handling in clouds is achieved using either some application specific overlays that map the output of one task to the input of another in a pipeline fashion, or, more recently, leveraging the MapReduce programming model, which clearly does not fit every scientific application. When deploying a large scale workflow across multiple datacen-ters, geographically distributed computation faces a bottleneck from the data transfers, which incur high costs and significant latencies. Without appropriate design and management, these geo-diverse networks can raise the cost of executing scientific applications. In this paper, we tackle these problems by trying to understand to what extent the intra- and interdatacenter transfers can impact on the total makespan of cloud work-flows. We first examine the challenges of single site data management by proposing an approach for efficient sharing and transfer of input/output files between nodes. We advo-cate storing data on the compute nodes and transferring files between them directly, in order to exploit data locality and to avoid the overhead of interacting with a shared file system. Under these circumstances, we propose a file man-agement service that enables high throughput through self-adaptive selection among transfer strategies (e.g. FTP-based. multiple BitTorrent-based, etc.). Next, we focus on the more general case of large-scale data dissemination across geographically distributed sites. The key idea is to accu-rately and robustly predict I/O and transfer performance in a dynamic cloud environment in order to judiciously decide how to perform transfer optimizations over federated data-centers. The proposed monitoring service updates dynami-cally the performance models to reflect changing workloads and varying network-device conditions resulting from multi-tenancy. This knowledge is further leveraged to pre-dict the best combination of protocol and transfer parame-ters (e.g., multi-routes, flow count, multicast enhancement, replication degree) to maximize throughput or minimize costs, according to users policies. To validate our approach, we have implemented the above system in OverFlow, as part of the Azure Cloud so that applications could use it based on a Software as a Service approach. Our contribution, which extends previous work introduced in [6], [7], can be summarised as follows:

- We implement OverFlow, a fully-automated single-and multi-site software system for scientific work-flows data management (Section 3.2);
- We introduce an approach that optimizes the work-flow data transfers on clouds by means of adaptive switching between several intra-site file transfer protocols using context information (Section 3.3);
- We build a multi-route transfer approach across intermediate nodes of multiple datacenters, which aggregates bandwidth for efficient intersites trans-fers (Section 3.4);
- We show how OverFlow can be used to support large scale workflows through an extensive set of pluggable services that estimate and optimize costs, provide insights on the environment performance and enable smart data compression, deduplication and geo-replication (Section 4);
- We experimentally evaluate the benefits of OverFlow on hundred of cores of the Microsoft Azure cloud in different contexts: synthetic benchmarks and real-life scientific scenarios (Section 5).

2. CONTEXT AND BACKGROUND

One important phase that contributes to the total makespan (and the consequent cost) of a scientific workflow executed on clouds is the transfer of its tasks and files to the execution nodes [8], [9]. Several file transfers are required to start the task execution and to retrieve the intermediate and output data. With

the file sizes increasing to PBs levels, data han-dling becomes a bottleneck. The elastic model of the clouds has the potential to alleviate this through an improved resource utilization. In this section, we show that this fea-ture has to be complemented by a wider insight about the environment and the application, on one hand, and a two-way communication between the workflow engine and the data management system, on the other hand.

2.1Terminology

We define the terms used throughout this paper.

The cloud site/datacenter: is the largest building block of the cloud. It contains a broad number of compute nodes, which provide the computation power, available for rent-ing. A cloud, particularly a public one, has several sites, geographically distributed on the globe. The datacenter is organized in a hierarchy of switches, which interconnect the compute nodes and the datacenter itself with the outside world, through the Tier 1 ISPs. Multiple output endpoints (i.e., through Tier 2 switches) are used to connect the data center to the Internet [10].

The cloud deployment: refers to the VMs that host a user application, forming a virtual space. The VMs are placed on different compute nodes in separate network parti-tions in order to ensure fault tolerance and availability for the service. Typically, a load balancer distributes all external requests among the VMs. The topology of the VMs in the datacenter is unknown to the user. Several other aspects are (or transparent) to users due to invisible virtualization, e.g., the mapping of the IPs to physical nodes, the vicinity of VMs, the load introduced by the neighbouring VMs, if any, on the physical node, etc. A deployment is limited to a single site, and depending on commercial constraints and priorities, it can be limited in size. Therefore a multi-site application will rely on multi-ple-deployments.

The multi-site cloud: is made up of several geographi-cally distributed datancenters. An application that has multiple running instances in several deployments across multiple cloud datacenters is referred to as a multi-site cloud application. Our focus in this paper is on such applications. Although applications could be deployed across sites belonging to different cloud vendors (i.e.

cloud fed-erations), they are out of the scope of this work. We plan to address such issues in the context of hybrid clouds in future work.

2.2Workflow Data Management

Requirements for cloud-based workflows. In order to support data-intensive workflows, a cloud-based solution needs to:

- Adapt the workflows to the cloud environment and exploit its specificities (e.g. running in user's virtualized space, commodity compute nodes, ephemeral local storage);
- Optimize data transfers to provide a reasonable time to solution;
 Manage data so that it can be efficiently placed and accessed during the execution.

Data management challenges. Data transfers are affected by the instability and heterogeneity of the cloud network. There are numerous options, some providing additional security guarantees (e.g., TLS) others designed for a high colaborative throughput (e.g., BitTorrent). Data locality aims to minimize data and to improve end-applica-tion movements performance and scalability. Addressing data and computational problems separately typically achieves the contrary, leading to scalability problems for tomorrow's exascale datasets and millions of nodes, and yielding signif-icant underutilization of the resources. Metadata management plays an important role as, typically, the data relevant for a certain task can be stored in multiple locations. Logical cata-logs are one approach to provide information about data items location.

Programming challenges. So far, MapReduce has been the "de-facto" cloud computing model, complemented by a number of variations of languages for task specification [11]. They provide some data flow support, but all require a shift of the application logic into the MapReduce model. Workflow semantics go beyond the map-shufflereduce-merge operations, and deal with data placement, sharing, inter-site data transfers etc. Independently of the pro-gramming model of choice, they need to address the fol-lowing issues: support large-scale parallelism to maximize throughput under high concurrency, enable data parti-tioning to reduce latencies and handle the mapping from task I/O data to cloud logical structures to efficiently exploit its resources.

Targeted workflow semantics. In order to address these challenges we studied 27 real-life applications [12] from sev-eral domains (bio-informatics, business, simulations etc.) and identified a set of core-characteristics:

The common data patterns are: broadcast, pipeline, gather, reduce, scatter.

Workflows are composed of batch jobs with well-defined data passing schemes. The workflow engines execute the jobs (e.g. take the executable to a VM; bring the needed data files and libraries; run the job and retrieve the final result) and perform the required data passing between jobs.

Inputs and outputs are files, usually written once. Tasks and inputs/outputs are uniquely identified. Our focus is on how to efficiently handle and transfer workflow data between the VMs in a cloud deployment. We argue that keeping data in the local disks of the VMs is a good option considering that for such workflows, most of the data files are usually temporary—they must exist only to be passed from the job that produced it to the one that will further process it. With our approach, the files from the virtual disk of each compute node are made available to all other nodes within the deployment. Caching the data where it is produced and transferring it directly where it is needed reduces the time for data manipulation and minimizes the workflow makespan.

2.3The Need of Site-Aware File Management for Cloud Based Workflows

As we move to the world of Big Data, single-site processing becomes insufficient: large scale scientific workflows can no longer be accommodated within a single datacenter. More-over, these workflows typically collect data from several sour-ces and even the data acquired from a single source is distributed on multiple sites for availability and reliability reasons. Cloud let users to control remote resources. con-junction with a reliable networking environment, we can now use geographically distributed resources: dynamically provi-sioned distributed domains are built in this way over multiple sites. Several advantages arise from computations multi-site running on such configurations: resilience to failures, distribu-tion across partitions (e.g., moving computation close to data or viceversa), elastic scaling to support usage bursts, etc.

However, in order to exploit the advantages of multisite executions, users currently have to set up their own tools to move data between deployments, through direct endpoint to endpoint communication (e.g. GridFTP, scp, etc.). This baseline option is relatively simple to set in place, using the public endpoint provided for each deployment. The major drawback in this scenario is the low bandwidth between sites, which limits drastically the throughput that can be achieved. Clearly, this paradigm shift towards multi-site workflow deployments calls for appropriate data manage-ment tools, that build on a consistent, global view of the entire distributed datacenter environment. This is precisely the goal targeted by OverFlow.

3ADAPTIVE FILE MANAGEMENT ACROSS CLOUD SITES WITH OVERFLOW

In this section we show how the main design ideas behind the architecture of OverFlow are leveraged to support fast data movements both within a single site and across multiple datacenters.

3.1Core Design Principles

Our proposal relies on the following ideas:

Exploiting the network parallelism. Building on the observations that a workflow typically runs on multiple VMs and that communication between datacenters follows different physical routes, we rely on multi-route transfer strategies. Such schemes exploit the intra-site low-latency bandwidth to copy data to intermediate nodes within the source deployment (site). Next, this data is forwarded towards the destination across multiple routes, aggregating additional bandwidth between sites.

Modeling the cloud performance. The complexity of the datacenters architecture, topology and network infrastructure make simplistic approaches for dealing with transfer performance (e.g., exploiting system parallelism) less appealing. In a virtualized environment such techniques are at odds with the goal of reducing costs through efficient resource utilization. Accurate performance models are then needed, leveraging the online observations of the cloud behavior. Our goal is to monitor the virtualized environment and to predict performance metrics (e.g., transfer time, costs). As such, we argue for a

model that provides enough accuracy for auto-mating the distributed data management tasks.

Exploiting the data locality. The cumulative storage capacity of the VMs leased in one's deployment easily reaches the TBs order. Although tasks store their input and output files on the local disks, most of the storage remains unused. Meanwhile, workflows typically use remote cloud storage (e.g., Amazon S3, Azure Blobs) for sharing data [8]. This is costly and highly inefficient, due to high laten-cies, especially for temporary files that don't require persistent storage. Instead, we propose aggregating parts of the virtual disks in a shared common pool, managed in a distributed fashion, in order to optimize data sharing. Cost effectiveness. As expected, the cost closely follows performance. Different transfer plans of the same data may result in significantly different costs. In this paper we ask the question: given the clouds interconnect offerings, how can an application use them in a way that strikes the right balance between cost and performance?

No modification of the cloud middleware. Data process-ing in public clouds is done at user level, which restricts the application permissions to the virtual-ized space. Our solution is suitable for both public and private clouds, as no additional privileges are required.

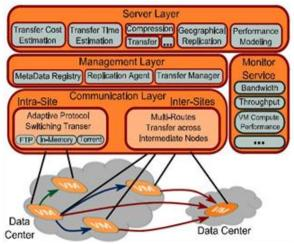


Fig. 1. The extendible, server-based architecture of the OverFlow System.

3.2Architecture

The conceptual scheme of the layered architecture of OverFlow is presented in Fig. 1. The system is built to support at any level a seamless integration of new, user defined modules, transfer methods and services.

To achieve this extensibility, we opted for the Management Extensibility Framework,1 allows the creation of lightweight extensible applications, by discovering and loading at runtime new specialized services with no prior configuration. We designed the layered architecture of OverFlow start-ing from the observation that Big Data application require more functionality than the existing put/get primitives. Therefore, each layer is designed to offer a simple API, on top of which the layer above builds new functionality. The bottom layer provides the default "cloudified" API for communication. The middle (management) layer builds on it a pattern aware, high performance transfer service (see Sec-tions 3.3, 3.4). The top (server) layer exposes a set of func-tionalities as services (see Section 4). The services leverage information such as data placement, performance estima-tion for specific operations or cost of data management, which are made available by the middle layer. This information is delivered to users/applications, in order to plan and to optimize costs and performance while gaining awareness on the cloud environment.

The interaction of OverFlow system with the workflow management systems is done based on its public API. For example, we have integrated our solution with the Micro-soft Generic Worker [12] by replacing it's default Azure Blobs data management backed with OverFlow. We did this by simply mapping the I/O calls of the workflow to our API, with OverFlow leveraging the data access pattern awareness as fuhrer detailed in Sections 5.6.1, 5.6.2. The next step is to leverage OverFlow for multiple (and ideally generic) workflow engines (e.g., Chiron [13]), across multiple sites. We are currently working jointly with Microsoft in the context of the Z-CloudFlow[14]project, on using OverFlow and its numerous data

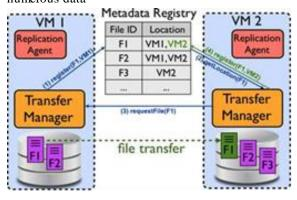


Fig. 2. Architecture of the adaptive protocolswitching file management system [6]. Operations for transferring files between VMs: upload (1), download (2,3,4).management services to process highly distributed work-flows orchestrated by multiple engines.

3.3Intra-Site Transfers via Protocol Switching

In a first step, we focus on intra-site communication, leveraging the observation that workflow tasks usually pro-duce temporary files that exist only to be passed from the job that produced them to the one further processing them. The simplified schema of our approach to manage such files is depicted in Fig. 2. File sharing between tasks is achieved by advertising file locations and transferring the file towards the destination, without intermediately storing them in a shared repository. We introduce 3 components that enable file sharing across compute instances:

The Metadata Registry holds the locations of files in VMs. It uses an in-memory distributed hash-table to hold key-value pairs: file ids (e.g., name, user, sharing group etc.) and locations (the information required by the transfer module to retrieve the file). Several implementation alter-natives are available: in-memory databases, Azure Tables, Azure Caching. We chose the latter as our preliminary evaluations showed that the Azure Caching delivers bet-ter performance than the Azure Tables (10 times faster for small items) and has a low CPU consumption footprint (unlike a database).

The Transfer Manager performs the transfers between the nodes by uploading and downloading files. The upload opera-tion (arrow 1 in Fig. 2) consists simply in advertising the file location, which is done by creating a record in the Metadata Registry. This implies that the execution time does not depend on the data size. The download operation first retrieves the location information about the data from the registry (arrow 2 in Fig. 2), then contacts the VM holding the targeted file (arrow 3), transfers it and finally updates the metadata (arrow 4). With these operations, the number of reads and writes needed to move a file between tasks (i.e. nodes) is reduced. Multiple options are available for per-forming the actual transfer. Our proposal is to integrate sev-eral of them and dynamically switch the protocol based on the context. Essentially, the system is composed

of user-deployed and default-provided transfer modules and their service counter parts, deployed on each compute instance. Building on the extensibility properties, users can deploy custom transfer modules. The only requirement is to provide an evaluation function for scoring the context. The score is computed by weighting a set of parameters, e.g., number or size of files, replica count, resource load, data format, etc. These weights reflect the relevance of the transfer solution for each specific parameter. Currently, we provide three pro-tocols among which the system adaptively switches:

In-Memory: targets small files transfers or deployments which have large spare memory. Transferring data directly in memory boosts the performance especially for scatter and gather/reduce access patterns. We used Azure Caching to implement this module, by building a shared memory across the VMs.

FTP: is used for large files, that need to be transferred directly between machines. This solution is mostly suited for pipeline and gather/reduce data access patterns. To implement it we started from an open-source implementation [15], adjusted to fit the cloud specific-ities. For example the authentication is removed, and data is transferred in configurable sized chunks (1 MB by default) for higher throughput.

BitTorrent: is adapted for broadcast/multicast access patterns, to leverage the extra replicas in collaborative transfers. Hence, for scenarios involving a replication degree above a user-configurable threshold, the system uses BitTorrent. We rely on the MonoTorrent [16] library, again customised for our needs: we increased the 16 KB default packet size to 1 MB, which translates into a throughput increase of up to five times.

The replication agent is an auxiliary component to the sharing functionality, ensuring fault tolerance across the nodes. The service runs as a background process within each VM, providing in-site replication functionality along-side with the geographical replication service, described in Section 4.2. In order to decrease its intrusiveness, trans-fers are performed during idle bandwidth periods. The agents communicate and coordinate via a message-pass-ing mechanism that we built on top of the Azure Queuing system. As a future extension, we plan to schedule

the replica placement in agreement with the workflow engine (i.e. the workflow semantics).

3.4Inter-Site Data Transfers via Multi-Routes

In a second step, we move to the more complicated case of inter-site data transfers. Sending large amounts of data between two datacenters can rapidly saturate the small interconnecting bandwidth. Moreover, due to the high latency between sites, switching the transfer protocol as for intra-site communication is not enough. To make things worse, our empirical observations showed that the direct connections between the datacenters are not always the fast-est ones. This is due to the different ISP grids that connect the datacenters (the interconnecting network is not the property of the cloud provider). Considering that many Big Data applications are executed on multiple nodes across several sites, an interesting option is to use these nodes and sites as intermediate hops between source and destination.

The proposed multi-route approach that enables such transfers is shown in Fig. 3. Data to be transferred is first replicated within the same site (green links in Fig. 3) and it is then forwarded to the destination using nodes from other intermediate datacenters (red arrows in the Figure).

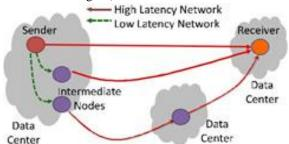


Fig. 3. The multi-route transfer schema based on intermediate cloud nodes for inter-site transfers.

Instances of the inter-site transfer module are deployed on the nodes across the datacenters and used to route data packages from one node to another, forwarding data towards the destination. In this way, the transfers leverage multiple paths, aggregating extra bandwidth between sites. This approach builds on the fact that virtual routes of differ-ent nodes are mapped to different physical paths, which cross distinct links and switches (e.g., datacenters are inter-connected with the ISP grids by multiple layer 2 switches [10]). Therefore, by

replicating data within the site, which is up to 10 times faster than the inter-site transfers, we are able to increase the performance when moving data across sites. OverFlow also supports other optimizations: data fragmen-tation and re-composition using chunks of variable sizes, hashing, acknowledgement for avoiding data losses or packets duplication. One consider the acknowledge-ment-based might mechanism redundant at application level, as similar functionality is provided by the underlying TCP protocol. We argue that this can be used to efficiently han-dle and recover from possible cloud nodes failures.

Our key idea for selecting the paths is to consider the cloud as a two-layer graph. At the top layer, a vertex rep-resents a datacenter. Considering the small number of datacenters in a public cloud (i.e., less than 20), any com-putation on this graph (e.g., determine the shortest path or second shortest path) is done very fast. On the second layer, each vertex corresponds to a VM in a datacenter. The number of such nodes depends on application deployments and can be scaled dynamically, in line with the elasticity principle of the clouds. These nodes are used for the fast local replication with the purpose of transferring data in parallel streams between the sites. OverFlow selects the best path, direct or across several sites, and maximizes its throughput by adding nodes to it. Nodes are added on the bottom layer of the graph to increase the inter-site throughput, giving the edges based on which the paths are selected on the top layer of the graph. When the nodes allocated on a path fail to bring performance gains, OverFlow switches to new paths, con-verging towards the optimal topology.

Algorithm 1 implements this approach. The first step is to select the shortest path (i.e., the one with the highest throughput) between the source and the destination data-centers. Then, building on the elasticity principle of the cloud, we try to add nodes to this path, within any of the datacenters that form this shortest path. More nodes add more bandwidth, translating into an increased through-put along the path. However, as more nodes are added, the additional throughput brought by them will become smaller (e.g., due to network interferences and bottlenecks). To address this issue, we consider also the next best path (computed at lines 7-8). Having these two paths, we can compare at all times the gain

of adding a node to the current shortest path versus adding a new path (line 12). The tradeoff between the cost and perfor-mance can be controlled by users through the budget parameter. This specifies how much users are willing to pay in order to achieve higher performance. Our solution then increases the number of intermediate nodes in order to reduce the transfer time as long as the budget allows it.

Algorithm 1. The Multi-Path Selection Across Sites

- 1: procedure MULTIDATACENTERHOPSEND
- 2: Nodes 2Use 1/4 Model: Get Nodes ðbudget Þ
- 3: while SendData < TotalData do
- 4: MonitorAgent:GetLinksEstimationðÞ;
- 5: Path ¼ ShortestPathðinfrastructureÞ
- 6: while UsedNodes < Nodes 2Use do
- 7: deployments:RemovePathðPathÞ
- 8: NextPath 1/4 ShortestPathðdeploymentsÞ
- 9: UsedNodesp ¼ Path:NrOfNodesðÞ

 "// Get the datacenter with minimal throughput
- 10: Node2Add ¼ Path:GetMinThrðÞ
- 11: while UsedNodes < Nodes 2Use &
- 12: Node2Add:Thr>1/4 NextPath:NormalizedThr do
- 13: Path:UpdateLinkðNode2AddÞ
- 14: Node2Add ¼ Path:GetMinThrðÞ
- 15: end while
- 16: TransferSchema:AddPathðPathÞ
- 17: Path 1/4 NextPath
- 18: end while
- 19: end while
- 20: end procedure

4. LEVERAGING OVERFLOW AS A KEY TO SUPPORT GEOGRAPHICALLY DISTRIBUTED APPLICATIONS

We introduce a set of pluggable services that we designed on top of OverFlow, exploiting the system's knowledge about the global distributed environment to deliver a set of scientific functionalities needed by many large-scale work-flows. The modular architecture allows to easily deploy new, custom plugins.

4.1Cost Estimation Engine

One of the key challenges that users face today is estimating the cost of operations in the cloud. The typical pricing esti-mations are done simply by multiplying the timespan or the size of the data with the advertised costs. However, such a naive cost estimation fails to capture any data management optimizations or access pattern semantics, nor it can be used to give price hints about the data flows of applications. To address this issue, we designed a cost estimation service, based on a cost model for the management of workflow data across sites.

We start by defining the transfer time (Tt) as the ratio between the data size and the throughput, i.e., Tt 1/4 SizeThr. In order to integrate the multi-route transfer scheme, we express the throughput according to the contribution of each of the N parallel routes. Additionally, we need to account for the overhead of replicating the data within the site compared with the inter-site communication, denoted LRO - local replication overhead. The idea is that, the multi-route approach is able to aggregate throughput from additional routes as long as the total time to locally replicate data is less than the time to remotely transfer it. Empirically, we observed that local replication is about 10 times faster than inter-site communication, which can be used as a base-line value for LRO. Hence, we define the total throughput from the parallel streams as:

With these formulas we can now express the cost of transferring data according to the flows of data within a workflow. The cost of a geographical transfer is split into the cost charged by the cloud provider for outbound data (outbound_{Cost}), as usually inbound data is free, and the cost derived from leasing the VMs during the transfer. This model can be applied also to local, in-site, replication by ignoring the outbound cost component in the formula. The service determines automatically whether the source and the destination belong to the same datacenter based on their IPs. According to the workflow data dissemination pattern, we have the following costs: Pipeline – defines the transfers between a source and a destination as:

Multicast/Broadcast – defines the transfer of data towards several destination nodes (D):

$$Cost_{Multicast} \stackrel{1}{\sim} D \quad \eth N \qquad Tt \qquad VM_{Cost} \qquad p$$
 $outbound_{Cost} \qquad Size P: \qquad (3)$

Reduce/Gather – defines the cost of assembling into a node, files or pieces of data, from several other nodes (S):

S

X

One can observe that pipeline is a sub-case of multicast with one destination, and both these patterns are sub-cases of the gather with only one source. Therefore, the service can identify the data flow pattern through the number of sources and destination parameters. This observation allows us to gather the estimation of the cost in a single API function: EstimateCost(Sizes[],S,D,N). Hence, applications and workflow engines can obtain the cost estimation for any data access pattern, simply by providing the size of the data, the data flow type and the degree of parallelism. The other parameters such as the links throughput and the LRO factor are obtained directly from the other services of OverFlow.

This model captures the correlation between performance (time or throughput) and cost (money) and can be used to adjust the tradeoff between them, from the point of view of the number of resources or the data size. While urgent transfers can be sped-up using additional routes at the expense of some extra money, less urgent ones can use a minimum set of resources at a reduced outbound cost. Moreover, leveraging this cost model in the geo-graphical replication/transfer service, one can set a maxi-mum cost for a transfer, based on which our system is able to infer the amount of resources to use. Although the network or end-system performance can drop, OverFlow rapidly detects and adapts to the new reality to satisfy the budget constraint.

4.2Geographical Replication

Turning geo-diversity into geo-redundancy requires the data or the state of applications to be distributed across sites. Data movements are time and resource consuming and it is inefficient for applications to suspend their main computation in order to perform such operations. There-fore, we introduce a plugin that releases applications and users from this task by providing Geo-Replication-as-a-Service on top of OverFlow. Applications simply indicate the data to

be moved and the destination via an API func-tion call, i.e., Replicate(Data,Destination). Then, the service performs the geographical replication via multi-path transfers, while the application continues uninterrupted.

Replicating data opens the possibilities for different opti-mization strategies. By leveraging the previously intro-duced service for estimating the cost, the georeplication service is able to optimize the operation for cost or execution time. To this purpose, applications are provided with an optional parameter when calling the function (i.e., Policy). By varying the value of this parameter between 0 and 1, applications will indicate a higher weight for cost (i.e., a value of 0) or for time (i.e., a value of 1), which in turn will determine the amount of resources to use for replicating the data. This is done by querying the cost estimation service for the minimum and maximum times, the respective cost predictions, and then using the Policy parameter as a slider to select between them.

4.3 Smart Compression

Data compression can have many flavors and declinations. One can use it to define the process of encoding the data based on a dictionary containing common sequences (e.g., zip) or based on previous sequences (e.g., mpeg), to search for already existing blocks of data (i.e., deduplication) or even to replace the data with the program which generated it. In the context of inter-site transfers, reducing the size of data is interesting as it can potentially reduce the cost (i.e., the price paid for outbound traffic) or the time to perform the transfer. Nevertheless, as typically the compression techniques are time consuming, a smart tradeoff is needed to balance the time invested to reduce the data and the actual gains obtained when performing the transfer.

Our goal is to provide applications with a service that helps them evaluate these potential gains. First, the service leverages deduplication. Applications call the CheckDeduplica-tion(Data,DestinationSite) function to verify in the Metadata Registry of the destination site if (similar) data already exist. The verification is done based on the unique ID or the hash of the data. If the data exist, the transfer is replaced by the address of the data at destination. This brings the maximum gains, both time and money wise, among all "compression" techniques. However, if the data

are not already present at the destination site, their size can still potentially be reduced by applying compression algorithms. Whether to spend time and resources to apply such an algorithm and the selection of the algorithm itself are decisions that we leave to users, who know the application semantics. Second, the service supports user informed compression-related decisions, that is, compression—time or compres-sion—cost gain estimation. To this purpose we extend the previous estimation model to include the compression oper-ation. The updated execution-time model is given by Equa-tion 5, while the cost is depicted in Equation (6)

Users can access these values by overloading the func-tions provided by the Cost Estimation Service with the SpeedCompression and FactorCompression parameters. Obtain-ing the speed with which a compression algorithm enco-des data is trivial, as it only requires to measure the time taken to encode a piece of data. On the other hand, the compression rate obtained on the data is specific to each scenario, but it can be approximated by users based on their knowledge about the application semantics, by querying the workflow engine or from previous executions. Hence, applications can query in realtime the service to determine whether by compressing the data the transfer time or the cost are reduced and to orchestrate tasks and data accordingly.

4.4Monitoring as a Service

Monitoring the environment is particularly important in large-scale systems, be it for assessing the resource perfor-mance or simply for supervising the applications. We pro-vide a Monitor as a Service module, which on the one hand tracks the performance of various metrics and on the other hand offers performance estimates based on the collected samples. To obtain such estimates, we designed a

generic performance model, which aggregates all information on: the delivered performance (i.e., what efficiency one should expect) and the instability of the environment (i.e., how likely is it to change). Our goal is to make accurate estima-tions but at the same time to remain generic with our model, regardless of the tracked metrics or the environment vari-ability. To this end, we propose to dynamically weight the trust given to each sample based on the environment behav-iour deducted that far. The resulting inferred trust level is used then to update the view on the environment perfor-mance. This allows transparently integrate samples for any metric while reasoning with all available knowledge.

The monitoring samples about the environment are col-lected at configurable time intervals, in order to keep the service non-intrusive. They are then integrated with the parameter trace about the environment (h—history gives the fixed number of previous samples that the model will consider representative). Based on this, the average performance (m—Equation (7)) and the corresponding variability (s—Equation (8)) are estimated at each moment i. These estimations are updated based on the weights (w) given to each new measured sample

where S is the value of the new sample and g (Equation (9)) is an internal parameter. Equation (9) is obtained by rewrit-ing the standard variability formula (i.e. $s_i^{1/4}$

 $P = \delta x_j = m_i P$), in terms of the previous value $N_i^3/41$ at

moment i 1 and the value of the current sample. This rewriting allows to save the memory that would be needed otherwise to store the last h samples. The corresponding weights are selected based on the following principles:

A high standard deviation will favor accepting new samples (even the ones farther from the average), indicating an environment likely to change; Samples far from average are potential outliers and weighted less (it can be a temporal glitch);

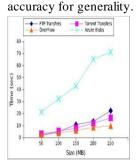
Less frequent samples are weighted higher, as they are more valuable.

These observations are captured in Equation (10). The formula combines the Gaussian distribution with a time ref-erence component, which we defined based on the fre-quency of the sample—tf within the time reference interval T . The values range from 0—no trust—to 1—full trust

$$\frac{\text{dm } SP^{2}}{\text{e } 2s^{2}} \quad \text{b do } \overline{T} \quad \text{p} \qquad (10)$$

$$\frac{W}{1/4} \quad 2 \qquad :$$

The metrics considered by the service are: available bandwidth, I/O throughput, CPU load, memory status, inter-site links and VM routes. The available bandwidth between the nodes and the datacenters is measured using the Iperf software [17]; the throughput and interconnecting VM routes are computed based on time measurements of random data transfers; the CPU and memory performance is evaluated using a benchmark, that we implemented based on the Kabsch algorithm [18]. New metrics can be easily defined and integrated as pluggable monitoring mod-ules. The very simplicity of the model allows it to be gen-eral, but at the expense of becoming less accurate for some precise, application dependent, settings. It was our design choice to trade



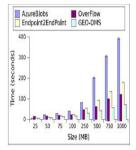


Fig. 4. The I/O time per node, when two input files are downloaded and Fig. 5. Transfer time for different data sizes, one is uploaded.

5. EVALUATION

In this section we analyze the impact of the overhead of the data services on the transfer performance in an effort to understand to what extent they are able to customize the management of data. We also provide an analysis that helps users understand the costs involved by certain performance levels. The metric used as a reference is the data transfer time, complemented for each experiment with the relevant "cost" metric for each service (e.g., size, money, nodes). We focus on both synthetic benchmarks (Sections 5.2, 5.3, 5.4) and real-life workflows (Sections 5.5, 5.6).

5.1Experimental Setup

The experiments are performed on the Microsoft Azure cloud, at the PaaS level, using the EU (North, West) and US (North-Central, West, South and East) datacenters. The sys-tem is run on Small (1 CPU, 1.75 GB Memory and 100 Mbps) and Medium (2 CPU, 3.5 GB Memory and 200 Mbps) VM instances, deploying tens of VMs per site, reaching a total number of 120 nodes and 220 cores in the global system.

The experimental methodology considers three metrics: execution time, I/O throughput and cost. The execution time is measured using the timer functions provided by the .Net Diagnostic library. The throughput is determined at destination as a ratio between the amount of data sent and the operation time. Finally, the cost is computed based on Azure prices and policies [19]. Each value reported in the charts is the average of tens of measurements performed at different daily moments.

5.2Evaluating the Intra-Site Transfers

The first scenario measures the improvements brought to I/O-intensive applications by adaptively switching between transfer protocols. Multiple nodes read and produce files, concurrently accessing the data management system to rep-licate (multicast) and transfer (pipeline) them within the deployment. We compare OverFlow with two other solu-tions: using the remote cloud storage (i.e., Azure Blobs[20]) as an intermediate and several static transfer mechanisms (e.g., FTP or Torrent). Fig. 4 presents the average I/O time per node. We notice that the adaptive behaviour of our solu-tion, which alternates the transfer strategies, leads to a 2 speedup compared to a static file handling and a 5 speedup compared to Azure Blobs. Local file management options (OverFlow, FTP, Torrent) are better than the remote cloud

storage because they leverage deployment-locality by managing files within the compute nodes. Finally, our approach outperforms static FTP or Torrent, because it dynamically switches between them, i.e., use Torrent for multicast operations and FTP for direct transfers.

5.3Evaluating the Inter-Sites Transfers

Clouds lack proper support for inter-sites application data transfers. We compared our transfer/replication service with several state-of-the-art solutions adapted as placehold-ers: the Globus Online tool (which uses GridFTP as a server backend), the Azure Blobs cloud storage (used as an inter-mediate storage for passing data) and direct transfers between endpoints, denoted EndPoint2EndPoint. The results of this evaluation are shown in Fig. 5. Azure Blobs is the slowest option with the transfer performed in two steps: a writing phase from the source node to the storage, fol-lowed by a read phase in which data is downloaded at destination. Despite the high latencies of the HTTPbased access, the cloud storage is the only option currently avail-able by default. Globus Online, the state of the art alterna-tive, lacks the cloudawareness, being more adequate for managing data collections of warehouses rather than appli-cation data exchanges. Finally, the EndPoint2EndPoint does not aggregate extra bandwidth between datacenters imple-menting the transfers over the basic, but used, **TCP** client-server widely communication. Our approach reduces the transfer times with a factor of 5 over the cloud offering and with up to 50 percent over the other options. Budgetwise, these approaches do not incur the same costs: Azure Blobs charges extra cost for storage; the one node EndPoin-t2EndPoint cost/performance tradeoff is analyzed in Sec-tion 5.4; Globus Online incurs higher costs than OverFlow as it delivers lower performance with the same resource set.

Next, we consider a scenario in which additional sites are used as intermediate routing hops to transfer the data. For this experiment we considered that the service is available on nodes deployed across all the six US and EU sites. Fig. 6 presents the evaluation of the proposed approach, described in Algorithm 1. We compare our solution with three other transfer strategies which schedule the transfer across multiple nodes — all using equal number of nodes. The first option, denoted DirectLink, considers only direct

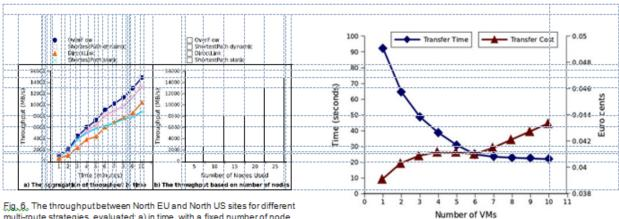


Fig. 5. The throughput between North EU and North US sites for different multi-route strategies, evaluated: a) in time, with a fixed number of node (25); b) based on multiple nodes, with a fix time frame (10 minutes).

Eig. 7. The tradeoff between transfer time and cost for multiple VM usage (1 GB transferred from EU to US).

transfers between the source and destination datacenters, meaning that all nodes are allocated in these two sites. As this direct path might not be in fact the shortest one, the other strategies consider the shortest path computed using Dijkstra's algorithm, which can span over multiple sites. The selection of the shortest path for routing the transfer can be done: 1) once, at the beginning of the transfer (this option is denoted ShortestPath static); or 2) regularly, based on a fresh view of the environment obtained from the Moni-tor Service (denoted ShortestPath dynamic).

In Fig. 6a we present the cumulative throughput obtained with each strategy when scheduling 25 nodes. The shortest path strategy and our approach have similar per-formance for the first part of the transfer. This happens because our algorithm extends the shortest path strategy. The difference lays in the mechanisms for selecting alterna-tive paths when the gain brought by a node along the initial path becomes smaller than switching to a new path (due to congestion). As a result, the improvement brought increases with time, reaching 20 percent in the 10 minute window considered. Alternatively, selecting the routes with static strategies decreases the performance with time, thus being inefficient for Big Data. In Fig. 6b we analyze the through-put when increasing the number of nodes. The goal is to understand how much data can be sent given a resource set and a timeframe (here 10 minutes). For small scenarios, all strategies perform roughly similar. However, for larger set-ups, our algorithm is capable to better schedule resource placement, which translates into higher throughput, in line with Big Data applications needs.

5.4 Efficient Resource Usage with the Cost Estimator Service

Our next experiment focuses on the relation between price and the transfer efficiency. The cost estimator service maps the costs with the performance gains (i.e., speedup) obtained by the parallel transfer across intermediate nodes. As the degree of parallelism is scaled, we observe in Fig. 7a non-linear reduction for the transfer time. This demon-strates that each allocated node brings a lower performance gain as modeled in Equation (1). At the same time, the cost of the nodes remains the same, regardless of the efficiency of their usage. The time reduction obtained by using more nodes prevents the transfer cost to grow significantly, up to a certain point. This is the case in Fig. 7 when using thee to five VMs. Thus, despite paying for more resources the trans-fer time reduction obtained balances the cost. When scaling beyond this point, the performance gains per new nodes start to decrease which results in a price increase with the number of nodes. Looking at the cost/time ratio, an optimal point is found around six VMs for this case (the maximum time reduction for a minimum cost). However, depending on how urgent the transfer is, different transfer times can be considered acceptable. Having a service which is able to offer such a mapping between cost and transfer perfor-mance, enables applications to adjust the cost and resource requirements according to their needs and deadlines, while managing costs.

5.5 Evaluating the Gains Brought by the Smart Compression Service

Sending data across sites is an expensive operation, monevand time-wise. One of functionalities of this ser-vice is deduplication, by verifying on the remote sites whether (parts of) the data are already present and thus, avoid duplicate transfers. Performing this checking adds an extra time, presented in Fig. 8. The measurements are done for the scenario with 100 MB of data transferred from West EU. The overhead introduced by our service for the dedu-plication check is small (5 percent), with only one call to the remote service. This observation and the possibility of fully eliminating the transfer make this service a viable option for inter-sites data management.



Fig. 8. The overhead of checking for deduplication on the remote site before sending the data.




Fig. 9. The cost savings and the extra time required if data is compressed before sending.

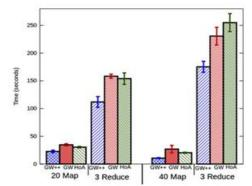


Fig. 10. Map and Reducetimes for Word Count (32 MB versus 16 MB / map job).

When avoiding transfers is not possible, the alternative to reduce the costs is to compress the data. However, such an action increases the overall time to execute the operation, as depicted in Equations (5). On the other hand, it reduces the costs (Equation (6)) involved in moving the data, consider-ing that the outbound traffic is charged more than leasing VMs [19]. In Fig. 9 we present the relation between the extra time needed to compress data and the cost savings. The results are computed as time and cost differences when compression is enabled/disabled. In this experiment, we consider that a protein data set of 800 MB is compressed at a speed of 5 MB/s, achieving a compression ratio of 50 per-cent (i.e., the data represents a protein set of the BLAST sci-entific workflow [21]). Not only the transfer cost is reduced via compression, but the multi-route approach can also compensate through a higher parallelism degree for the compression. Using more resources decreases the transfer time, making the compression time dominant for the equiv-alent setup with replication Consequently, the "compute cost" component charged for the resource usage decreases without compression, compensating for the cost decrease in outbound traffic brought by compression. Hence, the service enables applications to identify and adopt one strategy or the other, according to their needs.

5.6 Impact of OverFlow for Real-Life Workflows

Next, we evaluate the benefits of our approach for single and multiple datacenters workflows execution.

5.6.1 Single-Site: MapReduce Benchmarking

MapReduce [22] is one of the most wide-spread type of computation performed nowadays on the cloud, making it an interesting candidate to evaluate the impact of Over-Flow. We propose the following experiment: we take an actual MapReduce engine (i.e., the Hadoop on Azure ser-vice [23], denoted HoA) and a general-purpose workflow engine (i.e., the open-source Microsoft Generic Worker [12], denoted GW) and run a typical WordCount MapReduce benchmark. We used an input of 650 MB data, proc-essed in two setups: with 20 mappers (32 MB per job) and 40 mappers (16 MB per job); the number of reducers is 3 in both cases. The results, presented in Fig. 10, show, as expected, that the specialized

MapReduce tool is more effi-cient. The question is: can OverFlow improve the performance of a workflow engine compared to a MapReduce engine? To answer, we replaced the Azure Blob based storage of the Generic Worker with our approach (denoted GW++), and run the benchmark. We notice that GW++ achieves a 25 per-cent speedup compared to Hadoop, building on its protocol switching approach which enables to use the best local transfer option according to the data access pattern.

5.6.2 Single-Site: BLAST—Protein Sequencing

The next set of experiments focuses on the benefits that our approach can bring to a real-life scientific workflow - BLAST [21], which compares biological sequences to identify those that resemble. The workflow is composed of three types of jobs: a splitter for input partitioning (an 800 MB protein set), the core algorithm (i.e., the BLAST jobs) matching the parti-tions with reference values stored in three database files (the same for all jobs) and an assembler to aggregate the result. We show in Fig. 11 the makespan of executing the BLAST analysis with the Generic Worker engine, using its default data management backend and our adaptive solution. We test both small and large files transfers, as increasing the number of jobs translates into smaller intermediate files. We also perform a broadcast, as the input database files (with a constant size of 1.6 GB) are disseminated to all jobs. We notice that protocol switching among these patterns pays off reducing to more than half the data management time.

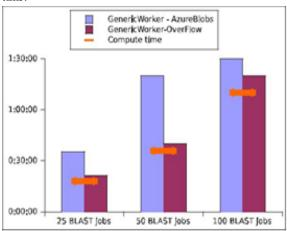


Fig. 11. The BLAST workflow makespan: the compute time is the same (marked by the horizontal line), the remaining time is the data handling.

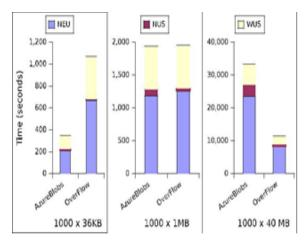


Fig. 12. A-Brain execution times across three sites, using Azure Blobs and OverFlow as backends, to transfer data towards the NUS datacenter.

5.6.3 Multi-Site: A-Brain-Searching for Neuroimaging-Genetic Correlations

Finally, we present an evaluation of the time reductions obtained with the multi-route approach for wide-area trans-fers. We perform the evaluation for a real-life application, A-Brain, which makes joint genetic and neuro-imaging data analysis [24]. A-Brain has high resource requirements, which leads to its execution across three cloud datacenters. In this scenario, we focus on the transfer times of 1,000 files of partial data, which are aggregated in one site to compute the final result. We compare OverFlow with the transfer done via Azure Blobs. The results are shown in Fig. 12 for multiple file sizes, resulted from different input data sets and configurations. For small data sets (108 MB resulted from 3 1,000 36 KB files), the overhead introduced by our solution, due to the extra acknowledgements, makes the transfer less efficient. However, as the data size grows (120 GB), the total transfer time is reduced by a factor of 3.

6. RELATED WORK

The handiest option for handling data distributed across several datacenters is to rely on the existing cloud storage services (e.g., Amazon S3, Azure Blobs)). This approach allows to transfer data between arbitrary endpoints via the cloud storage and it is adopted by several systems in order to manage data movements over wide-area networks [2]. Typically, they are not concerned by achieving high throughput, nor by potential optimizations, let alone

offer the ability to support different data services (e.g., geograph-ically distributed transfers). Our work aims is to specifically address these issues.

Besides storage, there are few cloud-provided services that focus on data handling. Some of them use the geographical distribution of data to reduce latencies of data transfers. Amazon's CloudFront [25], for instance, uses a network of edge locations around the world to cache copy static content close to users. The goal here is different from ours: this approach is meaningful when delivering large popular objects to many end users. It lowers the latency and allows high, sustained transfer rates. Similarly, [26] and [27] considered the problem of scheduling data-intensive workflows in clouds assuming that files are replicated in multiple execution sites. These approaches can reduce the makespan of the workflows but come at the cost and overhead of replication. In con-trast, we extend this approach to exploit also the data access patterns and leverage a cost/performance tradeoff to allow per file optimizations of transfers.

The alternative to the cloud offerings are the transfer sys-tems that users can choose and deploy on their own, which we generically call user-managed solutions. A number of such systems emerged in the context of the GridFTP [28] transfer tool, initially developed for grids. In these private infra-structures, information about the network bandwidth between nodes as well as the topology and the routing strategies are publicly available. Using this knowledge, transfer strategies can be designed for maximizing certain heuristics [29]; or the entire network of nodes across all sites can be viewed as a flow graph and the transfer scheduling can be solved using flow-based graph algorithms [30]. However, in the case of public clouds, information about the network topology is not available to the users. One option is to pro-file the performance. Even with this approach, in order to apply a flow algorithm the links between all nodes need to be continuously monitored. Such monitoring would incur a huge overhead and impact on the transfer. Among these, the work most comparable to ours is Globus Online [31], which provides high performance file transfers through intuitive web 2.0 interfaces, with support for automatic fault recovery. However, Globus Online only performs file trans-fers between GridFTP instances, remains unaware of the environment and therefore its transfer optimizations

are mostly done statically. Several extensions brought to GridFTP allow users to enhance transfer performance by tuning some key parameters: threading in [32] or overlays in [29]. Still, these works only focus on optimizing some specific constraints and ignore others (e.g., TCP buffer size, number of outbound requests). This leaves the burden of applying the most appropriate settings effectively to users. In contrast, we propose a self-adaptive approach through a simple and transparent interface, that doesn't require addi-tional user management.

Other approaches aim at improving the throughput by the network and the end-system exploiting parallelism or a hybrid approach between them. Building on the nework par-allelism, the transfer performance can be enhanced by rout-ing data via intermediate nodes chosen to increase aggregate bandwidth. Multi-hop path splitting solutions [29]replace a direct TCP connection between the source and destination by a multi-hop chain through intermedi-ate nodes. Multi-pathing some employs multiple indepen-dent routes simultaneously transfer disjoint chunks of a file to its destination. These solutions come at some costs: under heavy load, per-packet latency may increase due to timeouts while more memory is needed for the receive buf-fers. On the other hand, end-system parallelism can be exploited to improve utilization of a single path by means of parallel streams [31] or concurrent transfers [34]. How-ever, one should also consider system configuration since specific local constraints (e.g., low disk I/O speeds or over-tasked CPUs) may introduce bottlenecks. One issue with all these techniques is that they cannot be ported to the clouds, since they strongly rely on the underlying network topol-ogy, unknown at the user-level.

Traditional techniques commonly found in scientific computing, e.g. relying on parallel file systems are not always adequate for processing big data on clouds. Such architec-tures usually assume high-performance communication between computation nodes and storage nodes (e.g. PVFS [35], Sector [36]). This assumption does not hold in current cloud architectures, which exhibit much higher latencies between compute and storage resources within a site, and even higher ones between datacenters.

7. CONCLUSION

This paper introduces OverFlow, a data management sys-tem for scientific workflows running in large, geographi-cally distributed and highly dynamic environments. Our system is able to effectively use the high-speed networks connecting the cloud datacenters through optimized pro-tocol tuning and bottleneck avoidance, while remaining non-intrusive and easy to deploy. Currently, OverFlow is used in production on the Azure Cloud, as a data management backend for the Microsoft Generic Worker work-flow engine.

Encouraged by these results, we plan to further investi-gate the impact of the metadata access on the overall workflow execution. For scientific workflows handling many small files, this can become a bottleneck, so we plan to replace the per site metadata registries with a global, hierarchical one. Furthermore, an interesting direction to explore is the closer integration between OverFlow and an ongoing work [37] on handling streams of data in the cloud, as well as other data processing engines. To this end, an extension of the semantics of the API is needed.

REFERENCES

- [1] Azure Succesful Stories [Online]. Available: http://www. windowsazure.com/en-us/case-studies/archive/, 2015.
- [2] T. Kosar, E. Arslan, B. Ross, and B. Zhang, "Storkcloud: Data transfer scheduling and optimization as a service," in Proc. 4th ACM Workshop Sci. Cloud Comput., 2013, pp. 29–36.
- [3] N. Laoutaris, M. Sirivianos, X. Yang, and P. Rodriguez, "Inter-datacenter bulk transfers with netstitcher," in Proc. ACM SIGCOMM Conf., 2011, pp. 74–85.
- [4] Cloud computing and high-energy particle physics: How ATLAS experiment at CERN uses Google compute engine in the search for new physics at LHC [Online]. Available: https://developers.google.com/events/io/sessions/333315382, 2015.
- [5] A. Costan, R. Tudoran, G. Antoniu, and G. Brasche, "TomusBlobs: Scalable data-intensive processing on azure clouds," Concurrency Comput.: Practice Experience, vol. 15, no. 2, pp. 26–51, 2013.

- [6] R. Tudoran, A. Costan, R. R. Rad, G. Brasche, and G. Antoniu, "Adaptive file management for scientific workflows on the azure cloud," in Proc. BigData Conf., 2013, pp. 273–281.
- [7] R. Tudoran, A. Costan, R. Wang, L. Bouge, and G. Antoniu. (2014). Bridging data in the clouds: An Environment-aware system for geographically distributed data transfers, in Proc. 14th IEEE/ACM Int. Symp. Cluster, Cloud Grid Comput. [Online]. Available: http:// hal.inria.fr/hal-00978153
- [8] H. Hiden, S. Woodman, P. Watson, and J. Ca»a, "Developing cloud applications using the Escience central platform." in Proc. Roy. Soc. A, 2012, vol. 371, pp. 52–67.
- [9] K. R. Jackson, L. Ramakrishnan, K. J. Runge, and R. C. Thomas, "Seeking supernovae in the clouds: A performance study," in Proc. 19th ACM Int. Symp. High Perform. Distrib. Comput., 2010, pp. 421–429.
- [10] A. Greenberg, J. Hamilton, D. A. Maltz, and P. Patel, "The cost of a cloud: Research problems in data center networks," SIGCOMM Comput. Commun. Rev., vol. 39, no. 1, pp. 68–73, Dec. 2008.
- [11] M. Isard, M. Budiu, Y. Yu, A. Birrell, and D. Fetterly, "Dryad: Dis-tributed data-parallel programs from sequential building blocks," in Proc. 2nd ACM SIGOPS/EuroSys Eur. Conf. Comput. Syst., 2007, pp. 59–72.
- [12] Y. Simmhan, C. van Ingen, G. Subramanian, and J. Li, "Bridging the gap between desktop and the cloud for escience applications," in Proc. IEEE 3rd Int. Conf. Cloud Comput., 2010, pp. 474–481.
- [13] E. S. Ogasawara, J. Dias, V. Silva, F. S. Chirigati, D. de Oliveira, F. Porto, P. Valduriez, and M. Mattoso, "Chiron: A parallel engine for algebraic scientific workflows," Concurrency Comput: Practice Experience, vol. 25, no. 16, pp. 2327–2341, 2013.
- [14] Z-cloudflow [Online]. Available: http://www.msr-inria.fr/ projects/z-cloudflow-data-workflows-in-the-cloud, 2015.
- [15] Ftp library [Online]. Available: http://www.codeproject.com/ Articles/380769, 2015.

- [16] Bittorrent [Online]. Available: http://www.mono-project.com/ MonoTorrent, 2015.
- [17] Iperf [Online]. Available: http://iperf.fr/
- [18] W. Kabsch, "A solution for the best rotation to relate two sets of vectors," Acta Crystallographica A, vol. 32, pp. 922–923, 1976.
- [19] Azure Pricing [Online]. Available: http://azure.microsoft.com/ en-us/pricing/calculator/, 2015.
- [20] B. E. A. Calder, "Windows azure storage: A highly available cloud storage service with strong consistency," in Proc. 23rd ACM Symp. Operating Syst. Principles, 2011, pp. 143–157.
- [21] Blast [Online]. Available: http://blast.ncbi.nlm.nih.gov/Blast.cgi, 2015.
- [22] J. Dean and S. Ghemawat, "Mapreduce: Simplified data process-ing on large clusters," Commun. ACM, vol. 51, no. 1, pp. 107–113, Jan. 2008.
- [23] Hadoop on azure [Online]. Available: https://www.hadoopona-zure.com/, 2015.
- [24] B. Da Mota, R. Tudoran, A. Costan, G. Varoquaux, G. Brasche, P. Conrod, H. Lemaitre, T. Paus, M. Rietschel, V. Frouin, J.-B. Poline, G. Antoniu, and B. Thirion, "Generic machine learning pattern for Neuroimaging-genetic studies in the cloud," Frontiers Neuroinformat., vol. 8, no. 31, pp. 31–43, 2014.
- [25] Cloudfront [Online]. Available: http://aws.amazon.com/cloud-front/, 2015.
- [26] S. Pandey and R. Buyya, "Scheduling workflow applications based on Multi-source parallel data retrieval," Comput. J., vol. 55, no. 11, pp. 1288– 1308, Nov. 2012.
- [27] L. Ramakrishnan, C. Guok, K. Jackson, E. Kissel, D. M. Swany, and D. Agarwal, "Ondemand overlay networks for large scien-tific data transfers," in Proc. 10th IEEE/ACM Int. Conf. Cluster, Cloud Grid Comput., 2010, pp. 359–367.
- [28] W. Allcock, "GridFTP: Protocol extensions to FTP for the grid," in Global Grid ForumGFD-RP, 20, 2003.
- [29] G. Khanna, U. Catalyurek, T. Kurc, R. Kettimuthu, P. Sadayappan, I. Foster, and J. Saltz, "Using overlays for efficient data transfer over shared wide-area networks," in Proc. ACM

- IEEE Conf. Super-comput., 2008, pp. 47:1–47:12.
- [30] G. Khanna, U. Catalyurek, T. Kurc, R. Kettimuthu, P. Sadayappan, and J. Saltz, "A dynamic scheduling approach for coordinated Wide-area data transfers using GridFTP," in Proc. IEEE Int. Symp. Parallel Distrib. Process., 2008, pp. 1–12.
- [31] T. J. Hacker, B. D. Noble, and B. D. Athey, "Adaptive data block scheduling for parallel TCP streams," in Proc. 14th IEEE High Perform. Distrib. Comput., 2005, pp. 265–275.
- [32] W. Liu, B. Tieman, R. Kettimuthu, and I. Foster, "A data transfer framework for Large-scale science experiments," in Proc. 19th ACM Int. Symp. High Perform. Distrib. Comput., 2010, pp. 717–724.
- [33] C. Raiciu, C. Pluntke, S. Barre, A. Greenhalgh, D. Wischik, and M. Handley, "Data center networking with multipath tcp," in Proc. 9th ACM SIGCOMM Workshop Hot Topics Netw., 2010, pp. 10:1–10:6.
- [34] W. Liu, B. Tieman, R. Kettimuthu, and I. Foster, "A data transfer framework for Large-scale science experiments," in Proc. 19th ACM Int. Symp. High Perform. Distrib. Comput., 2010, pp. 717–724.
- [35] P. Carns, W. B. Ligon, R. B. Ross, and R. Thakur, "PVFS: A parallel file system for linux clusters," in Proc. 4th Annu. Linux Showcase Conf., 2000, pp. 317–327.
- [36] R. L. Grossman, Y. Gu, M. Sabala, and W. Zhang, "Compute and storage clouds using wide area high performance networks," Future Gener. Comput. Syst., vol. 25, pp. 179–183, 2009.
- [37] R. Tudoran, O. Nano, I. Santos, A. Costan, H. Soncu, L. Bouge, and G. Antoniu, "JetStream: Enabling high performance event streaming across cloud Data-centers," in Proc. 8th ACM Int. Conf. Distrib. Event-Based Syst., 2014, pp. 23–34.