Seperation of Carbon from Air by Electrostatic Precipitator

Mr. Mahendra Solanki¹, Mr. Dhruv Patel², Mr. Sanket Bhosale³, Mr. Rashmi Bavdhane⁴, Prof.Sanobar Shaikh⁵

^{1,2,3,4,5}Dept. of Electrical Engineering, Pillai HOC Collage of Engineering and Technology, Rasayani Maharashtra, India

Abstract - Electrostatic precipitator became one of the key spots in removing harmful particulates coming out from various industries. Since the potential benefits are resulting through the use of electrostatic precipitator, investigation in this area is growing continuously and there are numerous projects in this moment all over the world. Hence in this paper a comprehensive review is attempted to focus the various issues in implementing precipitator. Furthermore, the detailed investigations towards the enhancement of collection efficiency of precipitator are also addressed in this work

Index Terms - Electrostatic precipitator, collection efficiency, power converter, high pulse, single stage and two stage precipitators.

I. INTRODUCTION

The recent study predicts that the utilization of coal for the power production will rise up in following two decades. The combustion of these coal releases most harmful gases, and Sulphur compounds to the atmosphere. Further carbon monoxide, black and unburned hydrocarbons come out in the atmosphere if the combustion process is half-finished. Besides nitrogen oxides such as nitric oxide, di nitrogen monoxide and nitrogen dioxide can also be generated on account of oxidation. Relying upon the nature of coal, the following plenty of minute particles exhaust out after the combustion process: one eighth of the compounds are aluminium oxide, one fourth are ferric oxide whereas approximately half of the fly ash density contains Silicon dioxide. Besides less than 1 milligram amount of calcium chloride, sodium chloride, magnesium oxide, potassium chloride and titanium dioxide are present. Despite that, minute particle less than 2.5 micrometre contains dangerous contaminants such as toxics and black carbon. By considering all the above said issues, it is very

challenging and in research for the expulsion of PM 2.5 particles. So for many traditional cleaning appliances are in practice such as bag filters, cyclones, scrubbers, bed filters and electro static precipitators. These devices remove the particles of size greater than 2.5 micrometre with good efficiency. At the same time, the collection efficiency gradually decreases with increase in the size of the particle. Via bag filters it is possible to remove PM 2.5 particles with efficiency around 98%, but at the same time, around 2 Kpa pressure drops across the filter, as a consequence operating efficiency of the equipment increases.

With the usage of electrostatic precipitator, the fractional efficiency of the particle diminishes with the decrease in size of the particle less than 2.5 micrometre. We all know that many harmful particulates are coming out from several industrial sectors such as Coal based thermal power plants, sintering plant, cement kilns etc. One of the efficacious methods of controlling the ejaculation of these particulates is using ESP. The potency of ESP depends upon various parameters like geometric properties of ESP, supply voltage magnitude and polarity, electrode configuration, air flow velocity, temperature of the air, humidity of the air, size of the dust particles and conductivity also.

Addressing the above said problems, this paper concentrates on various methodologies for the precipitation of dust particles. The remaining section of the paper is organized as follows. Section 2 presents general guidelines about ESP and the processes stages. Section 3 discuss about the two stage ESP process. Section 4 gives about high voltage high power supply in ESP. Section 5 highlights about resonant converter in ESP. Section 6 outlines conclusion.

II.ELECTROSTATIC PRECIPITATOR

An Electrostatic precipitator, in recent years a significant filtration equipment that filters various particulates such as smoke, dust, pollution particles and some more poisonous things from the flowing gases. The gases coming out from the coal power plants, cement industries, furnaces are very harmful and toxic in nature. As per the environmental standardisation, particles of size less than $10\mu m$ in diameter are identified as hazardous in nature and the chances are there to settle down in lungs. It may lead to severe health issues when sincere care has not been considered.

A. Various process stage in ESP

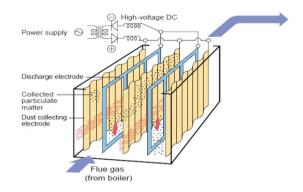
In general, there are two to six types of zones in Industrial side electrostatic Precipitators. In the inlet zone, which is called as raw gas zone, the huge amounts of dust particles are splitted. For this purpose, heavy electrical current is applied to the circulating particles and so it is collected in collecting electrode. In the last stage of zone, the fine particulates are electrically charged with the help of power system. The ESP efficiency is enhanced with short pulse in microsecond duration time period. With the dominance of electric field strength, the dust molecules are electrically charged in Electrostatic precipitation process and the suspended molecules are directed to accumulated surface area. Then it is disembodied from the flue gas. The precipitation mechanism involves various procedures such as

- 1. Molecules charging through ionization rendered during corona discharge
- Disentangling the charged particulates from the gas stream in an enforced electricity field. Aggregating the ionized particles on a grounded area and.
- 3. Abolishing the accumulated molecules by striking them off.

B. Working Principle of ESP

A Precipitator works by electro statically charging the cinders in the gas steam. Customary precipitators adjust a number of discharge electrodes that flap upwardly between grounded parallel plates as shown in figure 2.1. Corona formation occurs when the negative voltage is enforced to the discharge electrode and charge discharges via the gas space to the grounded plate electrodes. Once the particulates flow into the precipitator, they are negatively charged by mobile ions, which then collaborate with electrostatic

field minimizing a force, which incitements them to wander to the ground plates and there they are amassed. In order to remove the layer formed by the dust, the plates are babbled and so the dust descent into hoppers localized below the plates.





The operating principles of electrostatic precipitators are shown in figure 2.2. The charged particles are then captivated to and consigned on collecting plates or alternative compilation equipment's. When sufficient dust has accrued, the collectors are flustered to extricate the dust, inducing it to decline with the force of gravity to hoppers underneath.

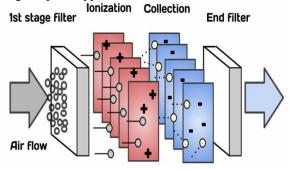


Fig. 2.2 Working of ESP

For the need of recycling, the dust is evacuated with the conveyor system. The flue gas loaded with fly ash is circulated via pipes having negatively charged plates which give the molecules a negative charge. The particles are then expelled past positively charged plates, or grounded plates, which attract the now negatively charged ash particles. The particles adhere to the positive plates up till then they are gathered. The air that leaves the plates is then clean from harmful pollutants.

$$Pc = 1/2(V_p + V_m)I_c$$

Pc= corona power watt, Ic= Average corona current, V_p = Peak Voltage, Vm = Maximum voltage.

C. Electrostatic Dust Collectors

In this subdivision, the duty of dust collector is discussed. It utilises electrostatic charges to isolate dust from the dirty air stream. A number of high voltages, direct current electrodes (carrying negative charge) are implanted between grounded electrodes (importing positive charge). The dust borne air stream is crossed through the segment among the discharging (negative) electrodes and collecting (positive) electrodes. Dust particles acquire a negative charge from the discharging electrodes (ionizing section) and are enticed to the positively charged grounded electrode (collection plates) and fasten on to it. Purification is done by discoursing or pulsating the collecting electrode where in dust particles fall away. Cleansing can be accomplished without disrupting the flow. The assembly of electrostatic dust collectors are represented in figure2.3.

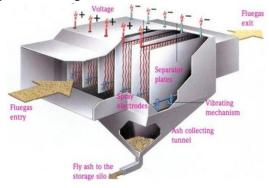


Fig. 2.3 Electrostatic Dust Collectors

D. Type of ESP

ESPs are composed in different approaches. These approaches are established for distinctive control action, and remaining varieties have evoked for cost beneficiary. The different categories are (1) the platewire precipitator, the prevailing conventional type; (2) the flat plate precipitator, (3)the tubular precipitator; (4) the wet precipitator, and (5) the two-stage precipitator.

III.CONCLUSION

As we know that the removal of dust particle from various industries and power plants are very harmful to atmosphere, it is very significant to remove these particles. Hence in this paper a brief survey about various methodologies of electrostatic precipitation in removing harmful particulates are discussed. Utilization of two stages ESP, high voltage high power supply and resonant converter are also addressed.

Associating different categories of high voltage power supplies and harnessing their rewards can enhance the interpretation of electrostatic precipitators. Addressing on the dust and gas equities on individual field of a precipitator the approach of the high voltage generation system can now be designated. The initiation of high frequency high voltage power supplies for the use on electrostatic precipitators will have a number of consequences over the industry:

- Enhanced collection performance
- New opportunity for detecting and establishing power supplies
- Disparate methodologies to maintenance and assistance.
- Fluctuations to power supply purchasing strategies

Each of these determinants attempts potential cost savings for both latest and retrofit accessions. Less power consumption ascribed by the augmented power factor will result in direct cost savings. The full impact of all the potential savings has not yet been defined. We are still in the early stages of apprehension how to best apply HVHF units to ESP applications. The systems commercially available today are comparatively unproven and afford limited power and voltage options. But as with all recent technology, the systems will continue to embellish. Higher power and voltage ratings and more features and options will soon be acquirable. There is little doubt that switch mode power supply technology will eventually become the standard proposal for ESP power supplies. Participants at all levels of the ESP market-new system suppliers, rebuild and repair firms, consultants, and users-should commence the process of understanding the impact these new power supplies will have on their businesses. Even for previously existing precipitators the efficiency can be enhanced in many cases. Furthermore, the energy consumption of electrostatic precipitators can be optimized. Further investigations will follow regarding the several parameters of high voltage high frequency (HVHF) power supplies used in order to further increase precipitator efficiency.

REFERENCES

© May 2020 | IJIRT | Volume 6 Issue 12 | ISSN: 2349-6002

The template will number citations consecutively within brackets [1]. The sentence punctuation follows the bracket [2]. Refer simply to the reference number, as in [3]—do not use "Ref. [3]" or "reference [3]" except at the beginning of a sentence: "Reference [3] was the first"

Number footnotes separately in superscripts. Place the actual footnote at the bottom of the column in which it was cited. Do not put footnotes in the reference list. Use letters for table footnotes.

Unless there are six authors or more give all authors' names; do not use "et al.". Papers that have not been published, even if they have been submitted for publication, should be cited as "unpublished" [4]. Papers that have been accepted for publication should be cited as "in press" [5]. Capitalize only the first word in a paper title, except for proper nouns and element symbols.

For papers published in translation journals, please give the English citation first, followed by the original foreign-language citation [6].

- G. Eason, B. Noble, and I.N. Sneddon, "On certain integrals of Lipschitz-Hankel type involving products of Bessel functions," Phil. Trans. Roy. Soc. London, vol. A247, pp. 529-551, April 1955. (references)
- [2] J. Clerk Maxwell, A Treatise on Electricity and Magnetism, 3rd ed., vol. 2. Oxford: Clarendon, 1892, pp.68-73.
- [3] I.S. Jacobs and C.P. Bean, "Fine particles, thin films and exchange anisotropy," in Magnetism, vol. III, G.T. Rado and H. Suhl, Eds. New York: Academic, 1963, pp. 271-350.
- [4] K. Elissa, "Title of paper if known," unpublished.
- [5] R. Nicole, "Title of paper with only first word capitalized," J. Name Stand. Abbrev., in press.
- [6] Y. Yorozu, M. Hirano, K. Oka, and Y. Tagawa, "Electron spectroscopy studies on magnetooptical media and plastic substrate interface," IEEE Transl. J. Magn. Japan, vol. 2, pp. 740-741, August 1987 [Digests 9th Annual Conf. Magnetics Japan, p. 301, 1982].
- [7] M. Young, The Technical Writer's Handbook. Mill Valley, CA: University Science, 1989