Weather Analysis Using Thingspeak

Dr.S. Rajaprakash¹, R.Cavin Kumar², M.F.Abdul Azeez³, B.Kasthuriraja⁴

¹Associate Professor/ Department of CSE, Aarupadai Veedu Institute of Technology VMRF, Paiyanoor, Tamilnadu 603104

^{2,3,4}UG Students/ Department of CSE, Aarupadai Veedu Institute of Technology VMRF, Paiyanoor, Tamilnadu 603104

Abstract - Internet of Things (IoT) is adding worth to product and applications within the recent years. The system projected during this paper is a complicated answer for watching the atmospheric condition at a selected place and create the data visible anyplace within the world. Most of the weather coverage applications extracts the information from correct weather system. Here we have a tendency to ar building our own weather coverage system which might provide America data. during this paper we have a tendency to try to investigate weather streaming knowledge like temperature, humidity. Here we have a tendency to ar about to use ThingSpeak tool for implementing the paper. Mean whereas knowledge is collected through IOT sensors for this paper. we will setup this in our home and acquire time to time changes in climate which might facilitate America. This paper shows the time period watching of temperature, wetness and air quality exploitation the net of Things (IoT) on ThingSpeak cloud.

Index Terms - IoT Technology, Weather Monitoring System, Sensors, Thingspeak.

I.INTRODUCTION

Present day innovations in technology principally target dominant and observance of various devices over wirelessly over the web specified the web acts as a medium for communication between all the devices. Most of this technology is targeted on economical observance and dominant of various. associate degree economical environmental observance system is needed to observe and assess the atmospheric condition just in case of surpassing the prescribed level of parameters (e.g., noise, CO and radiation levels) and for gathering knowledge for analysis functions (amount of downfall, windspeed etc.). A system is taken into account as a sensible system once the device equipped with sensors, microcontrollers and varied code applications becomes a self-protecting and self-monitoring system.

Event Detection based mostly and special method Estimation square measure the 2 classes to that applications square measure classified. at first the device devices square measure deployed in atmosphere to sight the parameters (e.g., Temperature, Humidity, Pressure, LDR, noise, CO and radiation levels etc.) whereas the info acquisition, computation and dominant action (e.g., the variations within the noise and CO levels with reference to the quantified levels). device devices square measure positioned at totally different locations to gather the info to forecast the behaviour of a specific space of interest. the most aim of this paper is to style associate degreed implement an capable observance system through that the specified parameters square measure monitored remotely mistreatment web and therefore the knowledge gathered from the devices square measure hold on within the cloud and to project the sure trend on the net Environmental perceptive is a vital IoT application that occupies observance the neighbouring atmosphere and accounting this knowledge for economical short term measures like remotely dominant the devices and future knowledge analysis and measures. This paper shows the belief details associate degreed results of an environmental observance system. The system consists of a NodeMCU ESP8266 Wi-Fi module that interfaces with DHT11 wetness and temperature observance device aspect|in conjunction with|beside|at the aspect of together with MQ-7 gas observance system at the input side and at the output side the perceived knowledge is distributed through web to an overseas cloud storage open IoT API ThingSpeak. the web of Things (IoT) provides a promising resolution for online observance and connected activities, alongside wireless device networks (WSNs) and mobile web. IoT has developed from a convergence of technologies together with wireless communication, the web and

small mechanical device systems [1], [2]. The main objective of this work is to investigate Weather knowledge for optimum temperature, minimum temperature, wetness levels, CO2 level, wind speed, atmosphere force per unit area, etc. The weather observation knowledge is employed to archive for basic analysis in elementary areas of region sciences. As a usual follow emergency drills square measure conducted sporadically at specific locations to stay the management acquainted and cozy to handle such events at any purpose of your time. related work

The major cause of air pollution in cities is due to vehicles. Vehicular pollution leads to a vital increase in the emission of loads of myriad toxins into environment. The commercial systems available in the market are devices that use the semi-conductor sensors at the smoke emission outlets of vehicles and this system detects the pollutant levels and also indicates this level to the owner of the vehicle with a meter. When the pollution level increases beyond a particular threshold level, alarm will start ringing in the vehicle to indicate that the limit has been attained and the vehicle will automatically stop running after certain time[3][4]. This type of individual usage system does not help the public to get into an awareness zone. Bharat stage emission standards are the emission standards set by the Indian Government to regulate air pollutants from internal combustion engines in motor vehicles. Also, over the years, several regulations have been made by the Government to regulate and reduce the emission from vehicles but in vain.

Also, other cost-effective measures were introduced to control the air pollution by calculating the levels of each and every pollutant [5][6][7]. Based on the observed values, the air quality index for that region is calculated and the values are made available through a web page. But the main disadvantage of this system is that users are not provided with a portable application to view pollution levels then and there and a pictorial format is missing for easy view [8][9].

The motive of making a smart city can be fulfilled by using technology, thus making the life better and enhancing the quality of services, therefore meeting every individual's needs. With modern technology in fields of information and communication, it has become easy to interact with the authorized people of city to tell the where abouts of the area or city, how well the city is developing and how to make it possible to achieve a better life quality. In this system, an

application was created to make one more step in the fulfilment of the goal. An area is analyzed for evaluating how much pollution is affecting the area. The components of gases and their amounts are calculated and checked. If the amount is higher than normal, then the officials are reported about it. After that, the people are made to clear the area and taken to a safe place. The combined network architecture and the interconnecting mechanisms for the accurate estimation of parameters by sensors is being explained and delivery of data through internet is presented.[10] Some of the research work made for monitoring the pollution parameters in a particular location in order to make the environment safe and that area smart. Different methods were used in the past and are described in this section [11]. First is Smart Environment Monitoring using Wireless sensor networks [5] in which the main focus was on the developing an environment free of pollution by making it smart. Wireless sensors are fitted all over the city and in public transports. By monitoring all the sensor networks, all the environmental happenings can be gathered as a streaming database to analyze the environmental position. The monitoring data gathered from stationary nodes installed in the city to the mobile nodes placed on public transports is given by this technique. Second is Toward a Green campus with the internet of things. It is an implementation of idea to save energy through adequate management of computer machines and air conditioner. It is based on the theory of internet of things [12]. Third is WSNand IOT based Smart Homes and their extension to Smart Buildings. This work is based on the use of reliable, efficient, real-time, and economical sensor networks for making smart homes. In this, the sensor nodes are fitted into the different areas of home. These nodes produce data of the movement done in the home or any usage of an object. Further, these homes are extended to smart buildings.

II.PROPOSED WORK

The projected Embedded device is for observation Temperature, Humidity, Pressure, intensity, sound intensity levels and CO levels within the atmosphere to form the setting intelligent or interactive with the objects through wireless communication. The projected model is shown in figure two that is a lot of pliable and distributive in nature to watch the environmental parameters. The enforced system consists of a microcontroller (ESP8266) as a main process unit for the whole system and everyone the sensing element and devices may be connected with the microcontroller. The sensing elements may be operated by the microcontroller to retrieve information|the info|the information } from them and it processes the analysis with the sensor data and updates it to the web through Wi-Fi module connected with it. Our projected 'Smart weather observation system' in contrast to standard weather observation instruments is extremely tiny and compact permitting it to be put in simply on rooftops. it's light-weight and portable; this advantage permits North American country to simply carry it to remote location for installation. because of its style it may be simply be carried by a weather balloon to live part changes at high altitudes. The power necessities for our system (sensors and boards) is far less compared to the prevailing instruments within the market thus facultative North American country to use star cells as power offer. This not solely cuts down on price however permits North American country to go away the observation system in remote, areas wherever power is not simply obtainable, for long periods of your time. Addition of star panels conjointly helps our style be eco-friendly

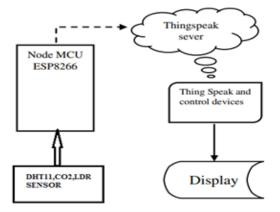


Fig 1. System block diagram.

This system is principally composed of NodeMCU ESP8266 microcontroller with Wi-Fi module, temperature sensing element, humidness sensing element, gas sensing element and power provide supply with buzzer and light-emitting diode indication. The figure one shows the flow of the system practicality wherever the DHT11 offers the live reading of temperature and humidness similarly as MQ7 offers the concentration of gas in setting, at the same time to the NodeMCU ESP8266 microcontroller

with W i-Fi module over the web through ThingSpeak cloud. Entire knowledge transmitted from these sensors are keep in ThingSpeak info wherever it's analyzed and monitored for more reactions.

III.HARDWARE REQUIRED

A. NodeMCU ESP8266 Microcontroller with Wi-Fi module

NodeMCU is an open source IoT platform which runs on ESP8266 Wi-Fi SoC and the hardware is based on ESP-12 module. It refers to firmware rather than the development of kits that provides access to these GPIOs of ESP8266 and it is widely used in various IoT applications. It provides access to the GPIO (General Purpose Input/Output) of the module and It can be either input pin or the output pin, whose behaviour can be controlled at the time of running.

Here we used ESP8266 Wi-Fi module which is having TCP/IP protocol stack integrated on chip. So that it can provide any microcontroller to get connected with Wi-Fi network. ESP8266 is a pre-programmed SOC and any microcontroller has to communicate with it through UART interface. It works with a supply voltage of 3.3v. The module is configured with AT commands and the microcontroller should be programmed to send the AT commands in a required sequence to configure the module in client mode. The module can be used in both client and server modes. It includes firmware which runs on the ESP8266 Wi-Fi SoC from Espressif Systems, and hardware which is based on the ESP12 module.




Fig. 2. GPIO notations of ESP8266

The processor chip has 16 GPIO lines, and some of which are used to interface with other components of the SoC, like flash memory. There are about 11 GPIO pins remaining for used for GPIO purpose. Two pins out of 11 GPIO are generally reserved for RX (receiver) and TX (transmitter) in order to communicate with a host PC from which compiled object code is downloaded. This module gets charged and information gets transferred from host to board through USB cable.



Fig. 3. NodeMCU ESP8266 microcontroller with Wi-Fi module

B.Temperature Sensor and Humidity Sensor

The DHT11 is an essential, ultra-minimal effort computerized temperature and humidity sensor. It utilizes a capacitive humidity sensor and a thermistor to gauge the surrounding air and releases a digital data on the data pin (no analog information pins required). The main genuine drawback of this sensor is you can just get new information from it once every 2 seconds, so when utilizing our library, sensor readings can be up to 2 seconds old. It works on 3 to 5V power supply. Good for 20- 80% humidity readings with 5% accuracy and for 0-50°C temperature readings $\pm 2^{\circ}$ C accuracy



Fig. 4 Temperature and Humidity Sensor DHT 11

C.CO2 Sensor

Carbon Monoxide (CO) sensor, suitable for sensing CO concentrations in the air. Carbon monoxide sensor, suitable for sensing CO concentration in air. The MQ-6 can sense CO-gas concentration somewhere in the range of 20 to 2000ppm. This sensor has a high affectability and quick reaction time. The sensor's yield is aanalog resistance. The drive circuit is exceptionally straightforward; you should simply control the heater curl with 5V, include a load resistance, and associate the output to an ADC.





Fig. 5 Carbon Monoxide (CO) sensor MQ 6 The standard reference strategy for the estimation of carbon monoxide concentration in air depends on the ingestion of infrared radiation by the gas in a no dispersive photometer. This technique is reasonable for stable establishments at fixed site monitoring stations. All the more as of late, convenient carbon monoxide analyzers with datalogging have turned out to be accessible for individual presentation observing. These estimations depend on the electrochemical responses between carbon monoxide and deionized water, which are detected by exceptionally planned sensors. These days the determination, strength and affectability of the electrochemical analyzers are inside the details of the reference technique and, together with the data logging systems, they fit into a little rucksack or even a pocket.

Conversion factors 1 ppm= 1.145 mg/m3 1 mg/mg = 0.873 ppm

D.Light-Dependent Resistor

Light intensity is measured using an LDR. An LDR is a component that has a (variable) resistance that changes with the light intensity that falls upon it. This lets them to be used in light sensing circuits. A light dependent resistor (LDR) is a light-controlled inconstant resistor. The resistance of this decreases with increasing incident light intensity; in other words, it exhibits photoconductivity.



IV.IMPLEMENTATION ON THINGSPEAK

IoT system provides an easy however powerful capability to figure on completely different quite devices and applications by exchanging data. IoT services ar accountable for distributing messages to the purchasers connected with the platform. ThingSpeak is a web of Things (IoT) platform that gathers and stores the sensing element knowledge within the cloud and develop the IoT applications. The ThingSpeak IoT platform provides apps that allow you analyze and visualize your knowledge in MATLAB, then act on the information. sensing element knowledge is sent to ThingSpeak from NodeMCU ESP8266 Wi-Fi module. This paper discusses concerning the environmental parameters like temperature, wetness and gas variations during a specific place exploitation the information received from the several sensors and displayed in ThingSpeak.

A.Cloud

Cloud systems contains infrastructure and software system which will be brought within the form of remote services on a pay-asyou-go evaluation model; these cloud systems are represented because the consequent step of the Internet's evolution [8]. it's thought about to be the shop house of the information and may be shared by the devices with specific privileges that outline the access rites of storing the information. typically, the user gets AN API key, the secret and the device purpose that it's registered. exploitation this API keys and the secret that has established by the user by taking the Wi-Fi hotspot of the user may access the information received from the devices.

B.Devices

They act as sensors used for varied functions of watching and transmission the information to the cloud. during this paper the sensing elements we've used are DHT11 composite sensing element (for temperature and humidity) and MQ6 Gas sensor, LDR Sensor.

C.Applications

After receiving the information, the program that consumes the data and sent it to every and each device that ar connected with this platform.

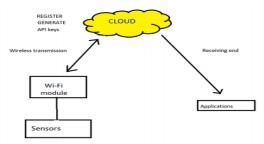


Fig.7. Architecture of IoT

Arduino IDE was wont to program for knowledge received from sensing element and knowledge is transmitted to the cloud. once testing the hardware elements separately, integrated on board. 1st of all, the Wi-Fi module was initialized by causing the commands. once the low-level formatting, we tend to organize the Wi-Fi module ESP8266. Finally, we tend to write software system for reading the sensing element knowledge from DHT11 and MQ6 that has each temperature, wetness, and gas readings in real time application. Once sensing element knowledge is uploaded to the cloud, we tend to use the IoT analytics service of ThingSpeak to mixture, visualize and analyze live knowledge. The Wi-Fi module sends knowledge to the cloud through its allotted information processing. Once connected to ThingSpeak, AN API secret's allotted to watch the readings. once each device connected we will see the login page 212 wherever the user should login with specific API key and also the token that is given by the cloud in order that the privacy is maintained by the server.

V.RESULT

NodeMCU module is powered exploitation USB cable and therefore the 3 sensors area unit connected to that and LED and buzzer is connected for alert signal. WLAN module gets the input from these sensors and power-driven exploitation electrical device. The USB cable not solely provides power however transfers the info from laptop. In computer code programming we've got set the default price, once the temperature exceeds the worth the circuit visits associated it are often known by red light-weight indication and continuous buzzer sound until the temperature price lowers down the default price that acts as an alert signal.


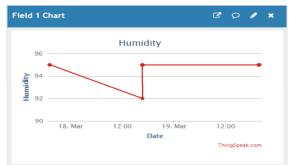
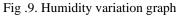


Fig 8: Prototype

The result of different environmental conditions such as temperature, humidity gas can be measured, based on the inputs from different sensors. In this paper we have selected three fields on ThingSpeak. We have assigned humidity in the first field, temperature in the second field and the third field is for the gas sensor. The graph in Fig. (9) shows humidity vs. time where the changes in humidity are updated after an interval of 15 seconds. Here we can be able to find the humidity and average value is 95.





The level of CO concentration is measured employing a system known as elements per Million (ppm). an amount of 70ppm of CO is enough to supply negative effects in healthy mortals. If the concentration is of 400ppm then it causes a death over simply some of hours. CO is simply sort of a silent killer since it is no color, no style, and no smell. the general public WHO area unit exposed do not even comprehend it. therefore, it is vital to live the concentration level of CO gift over bound specific space. The graph in Fig. (10) shows gas vs. time wherever the changes in gas area unit updated once associate degree interval of fifteen seconds.



Fig .10. Gas variation graph

VI.CONCLUSION

The experimental results victimisation ThingSpeak Matlab shows that the analysis of weather information is incredibly easier and apprehensible. The temperature, humidness and CO worth may be monitored with net of Things (IoT) conception through an experiment tested for watching 3 parameters. It conjointly sent the device parameters to the cloud (Google unfold Sheets). This information is going to be useful for future analysis and it may be simply shared to alternative finish users. This model may be any dilated to watch the developing cities and industrial zones for weather watching. To safeguard the general public health from pollution, this model provides associate degree economical and low-price resolution for continuous watching of atmosphere.

REFERENCES

- [1] Jeong, Yuna, Hyuntae Joo, Gyeonghwan Hong, Dongkun Shin, and Sungkil Lee. "AVIoT: Webbased interactive authoring and visualization of indoor internet of things." IEEE Transactions on Consumer Electronics 61, no. 3 (2015): 295-301.
- [2] Zhang, Feng, Min Liu, Zhuo Zhou, and Weiming Shen. "An IoT - based online monitoring system for continuous steel casting." IEEE Internet of Things Journal 3, no. 6 (2016): 1355-1363.
- [3] G. Eason, B. Noble, and I. N. Sneddon, "On certain integrals of Lipschitz-Hankel type involving products of Bessel functions," Phil. Trans. Roy. Soc. London, vol. A247, pp. 529–551, April 1955.
- [4] Zafar, Saima, Ghosia Miraj, Rajaa Baloch, Danish Murtaza, and Khadija Arshad. "An IoT Based Real-Time Environmental Monitoring System

Using Arduino and Cloud Service." Engineering, Technology & Applied Science Research 8, no. 4 (2018): 3238-3242.

- [5] Uma, K., M. Swetha, M. Manisha, S. Revathi, and Anand Kannan. "IOT based Environment Condition Monitoring System." Indian Journal of Science and Technology 10, no. 17 (2017).
- [6] Jha, Ram Krishna, Santosh Kumar, Kireet Joshi, and Rajneesh Pandey. "Field monitoring using IoT in agriculture." In 2017 International Conference on Intelligent Computing, Instrumentation and Control Technologies (ICICICT), pp. 1417-1420. IEEE, 2017.
- [7] Halder, Sourabh, and G. Sivakumar. "Embedded based remote monitoring station for live streaming of temperature and humidity." In 2017 International Conference on Electrical, Electronics, Communication, Computer, and Optimization Techniques (ICEECCOT), pp. 284-287. IEEE, 2017.
- [8] Balampanis, Stylianos, Stelios Sotiriadis, and Euripides GM Petrakis. "Internet of things architecture for enhanced living environments." IEEE Cloud Computing 3, no. 6 (2016): 28-34.
- [9] Sung, Wen-Tsai, Jui-Ho Chen, and Ming-Han Tsai. "Applications of wireless sensor network for monitoring system based on IOT." In 2016 IEEE International Conference on Systems, Man, and Cybernetics (SMC), pp. 000613-000617. IEEE, 2016.
- [10] A. Zanella et al., "Internet of Things for Smart Cities," IEEE Internet of Things J., vol. 1, no. 1, Feb. 2014, pp. 22–32
- [11] Atzori, Luigi, Antonio Iera, and Giacomo Morabito. "The internet of things: A survey." Computer networks 54, no. 15 (2010): 2787-2805.
- [12] Fang, Shifeng, Li Da Xu, Yunqiang Zhu, Jiaerheng Ahati, Huan Pei, Jianwu Yan, and Zhihui Liu. "An integrated system for regional environmental monitoring and management based on internet of things." IEEE Transactions on Industrial Informatics 10, no. 2 (2014):1596-1605.