IOT Based E-Health Data Acquisation System

Mrs. Mythili R¹, Aman Kumar², Shivam Kaushik³, Mayank Vaid⁴

Assistant Professor, Electronics and Communication Engineering, SRM IST, Chennai, Information Technology, SRM IST, Chennai

Abstract- Internet of Things (IoT) is another innovative worldview that can associate things from different fields through the Internet. For the IoT associated social insurance applications, the Wireless remote network area(WBAN) is picking up popularity as wearable products is introduced and spread across the market. This paper proposes a wearable sensor nodule with sun powered accumulation and Bluetooth low vitality (BLE) transmission that facilitates the operation of controlled WBAN. Various sensor modules can be sent on numerous places of the body to evaluate the patient's body temperature circulations, heartbeat and identify falls. An electronic Smartphone application is additionally advanced for demonstrating the sensor statistics and fall alert.

Index Terms- Internet Of Things, Wireless Body Area Network, Bluetooth Low Energy.

1. INTRODUCTION

As indicated by world well-being association examination about 32% of grown-up passings everywhere throughout the world and further more in India are because of cardiovascular maladies which are brought about by scatters of the heart and blood vessels. These incorporate different heart related sicknesses including coronary illness, rheumatic coronary illness, raised pulse, cerebrovascular diseases, fringe artery diseases, innate coronary illness and heart failure. According to a recent survey being held it is estimated that India will before long have the most astounding number of coronary illness cases on the planet. These kinds of cardio vascular maladies need nonstop checking of certain body parameters which need long emergency clinic remains. In the clinics patients are observed persistently by medical clinic staff utilizing different instruments like bedside screens. These instruments are massive and stable and consequently keep patients adhere to the bed. Their wired associations are entirely awkward to patients and therapeutic staff too. Because of mounting emergency clinic expenses and lack of qualified social insurance experts it is hard to constantly screen the basic body parameters of the patients experiencing CVD.

In this paper, we acquaint a well-being supervising structure subsisting of a wearable gear that will constantly oversee the tonicity of patient. This wearable gadget comprises of various sensors, for example, temperature sensor and pulse sensor. The gadget will gather the information in type of biosignals from sensors and send it to emergency clinic server for further capacity and preparing utilizing remote correspondence. This information will be accessible to the specialist on server from any area utilizing IOT application. This will also help the patients to save ample amount of time.

This paper points at last to fabricate a well-being observing framework for cardiovascular patients to screen his/her fundamental body parameters particularly identified with heart issues like ECG and pulse. We have made a model of a mechanized health data checking and acquistion system dependent on 3 - level engineering of Wireless Remote Body Area Network (WBAN) containing different sensors for observing cardiovascular patients in ICU of medical clinic. In level I, Arduino Nano board dependent on the ATmega328P microcontroller is utilized to gather information from sensors and send to server utilizing ESP8266 Wi-Fi remote correspondence in level II. In level III existing web is utilized to send information to remote servers remote servers for functioning on the application ThingSpeak of IOT.

2. RELATED WORK

2.1 PRE-EXISTING SYSTEM:

 The introduced administration incorporation approach utilizing a basic message dealer empowered a quick system execution and

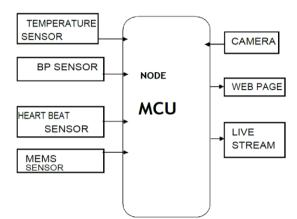
for making demonstrated reasonable а coordinated telemedicine framework.

The utilization of ideas like Enterprise Integration Bus may be a practical choice to tackle this issue and is left for future developments.

2.2 PROPOSED SYSTEM:

- Remote gadgets have attacked the therapeutic region with a wide scope of capacity.
- To screen the patient readings in occasional interimison overhead utilizing existing advancements.
- To conquer this we have changed ongoing wireless remote sensor advances.

3. ABSTRACT CIRCUIT (AC) DIAGRAM



The Block Diagram clarifies about functioning of the proposed framework utilizing the different sensors, camera and the NODE MCU open source IOT stage.

3.1 HARDWARE MODULES:

- NODE-MCU
- **Temperature Sensor** ٠
- **BP** Sensor •
- Heartbeat Sensor
- Meme Sensor

3.2 SOFTWARE MODULES:

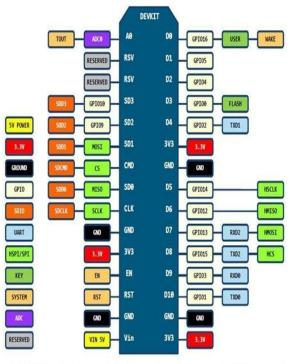
- Arduino-IDE
- Embedded-'C'

3.1.1 ESP8266 Node-MCU:

The ESP8266 Node-MCU is the name of a little scale controller arranged by Espressif Systems Limited.

The ESP8266 itself is an autonomous WiFi sorting out game plan offering as an expansion from existing littler scale controller to WiFi and is in like manner fit for running free applications. This module accompanies an implicit USB connector and a rich grouping of stick outs. With a small scale USB link, you can interface Node-MCUDev kit to your PC and glimmer it with no inconvenience, much the same as Arduino. Itis additionally promptly breadboard cordial and easier to handle and operate with. The ESP8266 Node-MCU has 17 GPIO pins (0-16), be that as it may, we can just utilize 11 of them, since 6 pins (GPIO 6 - 11) are utilized to associate the glimmer memory chip.

Port Labelling:



D0(GPI016) can only be used as gpio read/write, no interrupt supported, no pwm/i2c/ow supported. FIGURE 2

The most fundamental approach to utilize the ESP8266 module is to utilize sequential directions, asthe chip is essentially a WiFi/Serialhandset. Be that as it may, this isn't advantageous. What we prescribe is utilizing the extremely easy to use and handel Arduino ESP8266 venture, which is a changed form of the Arduino IDE that you have to introduce on your PC. This makes it extremely advantageous to utilize the ESP8266 chip as we will utilize the outstanding Arduino IDE.

3.1.2 MEMS ACCELEROMETER:

Micro Electro Mechanical Systems or MEMS isa term begat around 1989 by Prof. R. Howe and others to portray a developing analysis sector, where mechanical components like cantilevers or membranes had been produced at a scale more much the same as microelectronics circuit than to machine machining. It gives the idea that these gadgets share the nearness of highlights beneath 100m that are not machined utilizing standard machining but rather utilizing different strategies all inclusive called smaller scale creation innovation.

There are numerous sorts of accelerometers created and detailed in the writing. By far most depends on piezoelectric gems, however they are too enormous and uncoordinated. Individuals attempted to create something littler, that could build pertinence and began seeking in the field of microelectronics. They created MEMS(miniaturized scale electromechanical frameworks) accelerometers. The first miniaturized scale machined accelerometer was structured in 1979 at Stanford University, however it was after 15 years that such gadgets ended up acknowledged standard items for expansive volume applications.

During the 1990s MEMS accelerometers altered the car airbag system industry. From that point forward they have empowered one of a kind highlights and applications running from hard-circle assurance on workstations to diversion controllers. Small scale machined accelerometers are an exceedingly empowering innovation with a gigantic business potential. They give lower power, conservative and vigorous detecting. Different sensors are regularly joined to give multi-pivot detecting information.

Implementation:

A champion among the most normally used MEMS accelerometer is the capacitive kind. The capacitive MEMS accelerometer is notable for its high affectability and its precision at high temperatures. The contraption does not change regards depending upon the base materials used and depends just on the capacitive regard that happens due to the alteration in partition between the plates.

If we keep the two plates present parallel to each other and parted by a distance 'x' and the permittivity of the parted part is P, then capacitance generated can be written as

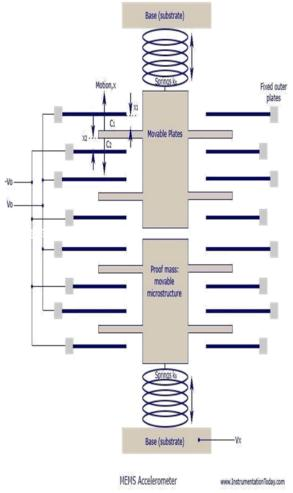
C0 = E0.P A/x = EA/d

EA = E0PA

A – Area of the electrodes.

An adjustment in the estimations of E, An or d will help in finding the adjustment in capacitance and In the event that the yield voltage of the verification mass is Vx and the yield voltage delivered between the plates is Vo then the condition can be composed as given underneath i.e.

(Vx + V0) C1 + (Vx - V0) C2 = 0





4. CONCLUSION

The long-predicted IoT revolution in healthcare is already underway. This paper has addressed the need for integrating IoT technology with e-Health solutions and wearable devices to improve patients' health care. Thus providing quick and secure access to patients' EMR. We are seeing the IoT building blocks of automation and machine-to-machine comunication continue to be established. Moreover, the proposed system of e-Health based on IoT would not only provide a smarter approach toward health services butal so makes the decision making process intelligent. On a whole this system could address several health issues as a mass.

Since the foundation of the proposed eHealth model is based on Internet, it would be easier to transform the outputs to second screen and mobile devices.

REFERENCES

- D. Basu, S. Bhattacharya, A. Mahajan, V. R. Ramanan, and M.Chandy, "Sterilization indicators in central sterile supply department: quality assurance and cost implications," infection control & hospital epidemiology, vol. 36, pp. 484-486, 2015.
- [2] Freemont, "Hospital sterilization problems," 2015.
- [3] V. Ganapathy, Industrial boilers and heat recovery steam generators: design, applications, and calculations: CRC Press, 2002.
- [4] L. A. Kleven, R. C. Hedtke, and D. E. Wiklund, "Vortex flowmeter with signal processing," ed: Google Patents, 2002.
- [5] C. E. Miller, G. L. Schlatter, and L. T. Yoshida, "Method and apparatus for measuring steam quality," ed: Google Patents, 1987.
- [6] BSI, "EN 285:2015: Sterilization Steam sterilizers Large sterilizers,"ed, 2015.
- [7] Lian Guangyao1, Lv Xiaoming Huang Kaoli,Sun Jiangsheng. Study of Key Realization Technology for Fault Prediction System of Electronic Equipment Based on PHM [J]. Computer Measurement & Control, 2010, 18(9): 1959-1961.
- [8] ZHANG Bao-zhen. Evolution and Application of PHM Technologies [J]. Measurement & Control Technology, 2008, 27(2): 5-7.
- [9] HAN Guo-tai. Prognostics and Health Management of Avionics [J]. Avionics Technology, 2009, 40(1): 30-38.
- [10] Mackey R., Iverson D., Pisanich G., etal. Integrated System Health Management (ISHM) Technology Demonstration Project Final Report. California, USA: National Aeronautics and Space Administration, 2006.
- [11] ZHAO Ning-she1, ZHAI Zheng-jun, WANG Guo-qing. Technologies of New Generation

Avionics Integration and Prognostics and Health Management [J]. Measurement & Control Technology. 2011, 30(1): 1-5, 9.

- [12] ZENG Sheng-kui, Michael G. Pecht, WU Ji. Status and Perspectives of Prognostics and Health Management Technologies [J]. Acta Aeronautica Et Astronautica Sinica.2005.9.
- [13] Jason Hines."Cost-Benefit Analysis Trade-Space Tool as a Design-Aid for the U.S. Army Vehicle Health Management System (VHMS) Program"[C] Annual Conference of the Prognostics and Health management Society 2009.
- [14] Balaban E, Saxena A. Airborne electromechanicalactuatorteststandfordevelopmentof prognostic health management systems [A]. Annual Conference of the Prognostics and Health Management Socidty [C].2010.
- [15] Sreerupa Das, Gregory A. Harrison, Michael Bodkin, Richard Hall.IEEE AUTOTESTCON 2010, Orlando FL,13-16 September 2010.