# Multilevel Inverter Based DSTATCOM for Reactive Power Compensation in Power System

Dr.R. Malathy<sup>1</sup>, K. Saritha<sup>2</sup>

<sup>1</sup>Associate professor, M.E. PhD., Department of Electrical Engineering, SCSVMV, Kanchipuram, India. <sup>2</sup>P.G. Student, M.E., Department of Electrical Engineering, SCSVMV, Kanchipuram, India.

Abstract - This paper portrays an improved transformer winding tap infusion circulation static coordinated compensator (WTI-DSTATCOM) for medium-voltage receptive force remuneration. The fell staggered converter (CMC)- based DSTATCOM is associated with the extraordinary planned twisting taps on the essential windings of the transformer rather than the customary place of basic coupling (PCC). The voltage stress for DSTATCOM to deal with is decreased. The winding tap infusion (WTI) technique can utilize the extra limit of the transformer and acquire an adaptable association voltage for DSTATCOM. The pay instrument and winding current appropriation after flows infusion are examined by phasor outlines under consistent state. A nonlinear detachment-based control (PBC) calculation is intended for internal circle current control and a threelayer voltage adjusting control procedure is applied to adjust the dc capacitor voltage. The outcomes got from the MATLAB/Simulink recreations and a down-scaled research facility model trial of 800-V check the plausibility and adequacy of the proposed WTI-DSTATCOM framework with PBC calculation in receptive force pay.

# *Index Terms* - DSTATCOM, Multi-Level inverter, PCC, Transformer.

## I.INTRODUCTION

The utilization of adaptable ac transmission frameworks (FACTS) regulators, for example, static compensator (STATCOM) and static coordinated arrangement compensator (SSSC), is expanding in power frameworks. This is because of their capacity to balance out the transmission frameworks and to improve power quality (PQ) in dispersion frameworks. This STATCOM is acknowledged as a responsive force regulator and supplanting ordinary receptive force compensators, for example, the Thyristorexchanged capacitor and Thyristor-controlled reactor. This gadget can be utilized for var pay, voltage guideline and so on [1]. In this paper in high-power applications, receptive force pay is accomplished utilizing fell staggered inverters [2].

These inverters comprise of a high number of dc voltage sources which are typically acknowledged by capacitors. Henceforth, the converters draw a modest quantity of dynamic ability to keep up dc voltage of capacitors and to repay the misfortunes in the converter. Be that as it may, because of bungle in conduction and exchanging misfortunes of the exchanging gadgets, the capacitors voltages are uneven. Adjusting these voltages is a significant exploration challenge in staggered inverters.

In various control plans utilizing various geographies are accounted for in [3]–[7]. Notwithstanding, the previously mentioned geography requires an enormous number of dc capacitors. The control of static dc connect voltage of the capacitors is troublesome.

Static responsive force remuneration by falling regular staggered inverter is an alluring answer for high-power applications. The geography comprises of standard staggered/two-level inverters associated in course through open-end windings of a three-stage transformer. Such geographies are mainstream in high-power drives [8].

One of the upsides of this geography is that by keeping up awry voltages at the dc connections of the inverters, the quantity of levels in the yield voltage waveform can be expanded. This improves PQ [8].

Accordingly, by and large control is basic contrasted with regular staggered inverters.

A three - level inverter and two-level inverter are associated on both side of the transformer low-voltage winding. The dc interface voltages are kept up by independent converters. In [11], standard two-level inverters is utilized to keep up the three level activity. The responsive force provided to the matrix that influences the dc-connect voltage balance between the inverters.

By and large, a static var remuneration plot is clarify a fell two-level inverter with staggered inverter. Its uses standard two level inverters to accomplish five level activity. The dc-interface voltages of the inverters are controls by uneven levels to acquire five-level activity. The reenactment found at adjusted and lopsided inventory - voltage conditions. A research center model is additionally evolved to approve the reenactment results [10-11].

## II. OPERATNG PRINCIPLES OF DSTATCOM

The Distribution Static Compensator (DSTATCOM) is a voltage source inverter based static compensator (similar in many respects to the DVR) that is used for the correction of bus voltage sags. Connection (shunt) to the distribution network is via a standard power distribution transformer.

The DSTATCOM is capable of generating continuously variable inductive or capacitive shunt compensation at a level up its maximum MVA rating. The DSTATCOM continuously checks the line waveform with respect to a reference ac signal, and therefore, it can provide the correct amount of leading or lagging reactive current compensation to reduce the amount of voltage fluctuations.

The major components of a DSTATCOM

- dc capacitor, one or more
- inverter modules, an ac filter,
- Transformer to match the inverter output to the line voltage, and
- PWM control strategy.

In this DSTATCOM implementation, a voltage-source inverter converts a dc voltage into a three-phase ac voltage that is synchronized with, and connected to, the ac line through a small tie reactor and capacitor (ac filter).

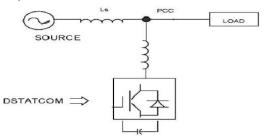


Fig 1:Block diagram of DSTATCOM circuit

# A. VOLTAGE REGULATION WITHOUT COMPENSATOR

Voltage E and V mean source voltage and PCC voltage respectively. Without a voltage compensator, the PCC voltage drop caused by the load current. IS = IL + IR

## **B. COMPENSATION OF REACTIVE POWER**

Basic operating principle of a DSATCOM is similar to that of synchronous machine. The synchronous machine will provide lagging current when under excited and leading current when over excited. DSTATCOM can generate and absorb reactive power similar to that of synchronous machine and it can also exchange real power if provided with an external device DC source.

1) Exchange of reactive power:- if the output voltage of the voltage source converter is greater than the system voltage then the DSATCOM will act as capacitor and generate reactive power(i.e.. provide lagging current to the system)

2) Generation of reactive power: DSTATCOM provides reactive power as needed by the load and therefore the source current remains at unity power factor (UPF).

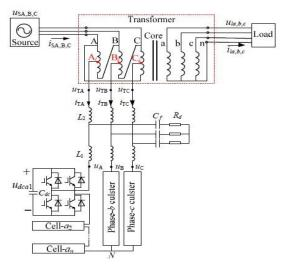
#### **III.EXISTING SYSTEM**

This undertaking proposes a mixture static simultaneous compensator (half and half STATCOM) in a three-stage power transmission framework that has a wide pay reach and low DC-connect voltage. In light of these conspicuous qualities, the framework expenses can be extraordinarily diminished. In this paper, the circuit design of half and half STATCOM is presented first. Its V-I trademark is then investigated, talked about, and contrasted and conventional STATCOM and capacitive coupled STATCOM (C-STATCOM). The framework boundary configuration is then proposed based on thought of the receptive force pay reach and shirking of the potential reverberation issue. From that point forward, a control methodology for half breed STATCOM is proposed to permit activity under various voltage and current conditions, like lopsided current, voltage plunge, and voltage flaw. At last, reproduction and test results are given to confirm the wide remuneration reach and low DC-interface

voltage qualities and the great unique exhibition of the proposed crossover STATCOM.

## IV.PROPOSED SYSTEM:

The multi-bunch taps structure was talked about in detail. The pay system was not unmistakably portrayed. The winding-taps infusion DSTATCOM (WTI-DSTATCOM) is additionally evolved in this paper. The force transformer is utilized as the coupling transformer simultaneously.



The appraised voltage of DSTATCOM is decreased, which is useful to diminish the fell tally and acquire a lower dc-interface voltage. The limit usage of the transformer is additionally improved. In contrast to past work, the significant commitment of this paper can be summed up as follows:

1) The pay system is first explained and approved by both reenactment and exploratory outcomes. The remuneration system comprises of two significant parts: transformer center immersion issue and winding flows circulation after pay.

2) The nonlinear detachment-based control.

(PBC) is first acquainted with control WTIDSTATCOM in this paper. Contrasted and PI regulator, the vigor are upgraded and the plan and tuning measure are streamlined.

3) Another test seat is created in this paper.

A 7-levelCMC-based DSTATCOM with LCL channel is intended for current infusion. More complete tests, including both consistent state and dynamic execution, are done and investigated in this paper. The winding flows conveyance after remuneration is concentrated plainly, so the heap proportion of the transformer is additionally expanded in try.

## V.APPROPRIATION NETWORK ISSUES

With the utilization of current cutting-edge chip based innovation in mechanical frameworks for different applications, electrical appropriation and force age through sustainable power frameworks, the force quality is being contaminated.

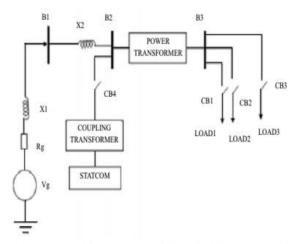
To produce the nature of items, the force supply ought to be of top notch. With the utilization of current innovative chip-based innovation in mechanical frameworks for different applications, electrical circulation and force age through environmentally friendly power frameworks, and the force quality is being dirtied. To produce the nature of items, the force supply ought to be of great. Quality is an insight, and if shoppers are content with the things/administration conveyed to them, at that point one can express that things/administration is of acceptable quality.

In regard of electric force, the buyers had less mindfulness and data 30 years prior. Presently, as an ever-increasing number of individuals are utilizing electrical devices, for different reasons, Power Quality is a significant assumption from all segment of individuals.

The majority of the buyers are stressed over booked/unscheduled burden shedding, low voltage, Flickering (Brownouts), High voltage and Transients. The interest in Power Quality (PQ) is identified with every one of the three gatherings worried about the force for example service organizations, gear producers and electric force shoppers, and includes colossal misfortune to the utilities and customers.

# VI. STAGGERED INVERTER WITH MULTIPLE PWM TECHNIQUES

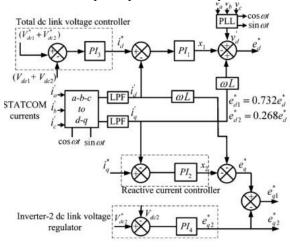
The staggered converter has attracted gigantic interest the force business. The general design of the staggered converter is to orchestrate a sinusoidal voltage from a few degrees of voltages, staggered voltage source converters are arising as another variety of force converter alternatives for high force applications. The fell H-connect staggered Inverter utilizes separate dc sources (SDCSs).



The staggered inverter utilizing fell inverter with SDCSs incorporates an ideal voltage from a few autonomous wellsprings of dc voltages, which might be gotten from batteries, energy components, or sun powered cells [5]. The coming of the transformer less staggered inverter geography has delivered different heartbeat width adjustment (PWM) plans as a way to control.

## VII. CONSONANT MITIGATION TECHNIQUES

Diminishes symphonious substance in the organization which further lessens aggravations in media transmission organization, trouble making in charge types of gear and hand-off securities, estimating blunders in metering framework it Reduces network misfortunes, diminishes gear overburdening and weight on protection, Reduces cost and produces higher income for the client, Reduces spontaneous blackouts and expands power availability.



In Modern dispersion frameworks have exceptionally complex organizations associated with straight and nonlinear burdens.

Nonlinear burdens are essential thing for consonant contortion in a force framework these symphonious twists will be killed by utilizing MLI and SRF Technology. The interior perspective on Synchronous Reference Frame Theory (SRF) control technique for STATCOM is utilized In this control system the SRFbased STATCOM control method is utilized to produce door beats for controlling of STATCOM. Here from the control technique is planned with abc edge to d-q outline transformation block, PLL block, HPF, PI regulator, DQ to ABC change block and hysteresis regulator

## VIII. Receptive POWER COMPENSATION TECHNIQUES

Shunt remuneration of receptive force can be utilized either at load level, substation level or at transmission level. Remuneration ought to be given as close as conceivable to the utilization highlight try not to need to disseminate this force in the other piece of organization. The DSTATCOM is likewise dropping by the STATCOM plot; it may work under the dissemination system. Here presents the working rule of the expected DSTATCOM which is fundamentally one of the shunt FCATS gadgets. The same sort of the STATCOM is the alleged worked in dispersion networks is called as conveyed compensator. The critical parts of the DSTATCOM are a power VSI module, which depends on the powerful semiconductor gadget.

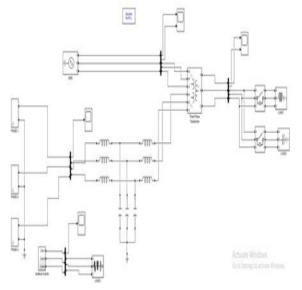
#### IX. TRANSFORMER

Y-D multifunction balance transformer-based force quality control framework is introduced. The VSC is associated with the taps on the windings to kill the helper transformer. The methodology is intriguing and financially savvy, however it isn't reasonable for three stage power framework.

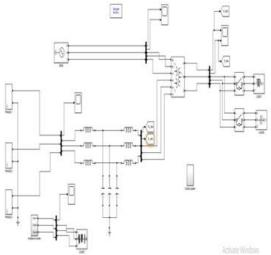
Spurred by the construction of autotransformer, a novel incorporated DSTATCOM geography was right off the bat introduced in our past work. DSTATCOM is associated with the taps on the essential windings of the transformer. Three sorts of coordinated constructions were introduced in that paper, however just the multi-bunch taps structure was examined in detail. The remuneration component was not obviously portrayed. The winding-tapsinfusion DSTATCOM (WTI DSTATCOM) is additionally evolved in this paper. The force transformer is utilized as the coupling transformer simultaneously. The appraised voltage of DSTATCOM is diminished, which is useful to decrease the fell tally and acquire a lower dc-interface voltage. The limit use of the transformer is likewise improved.

# X. RESULT

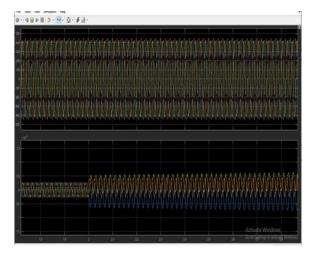
## A. BEFORE COMPENSATION



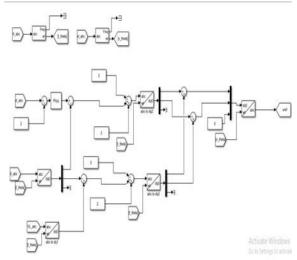
# **B. AFTER COMPENSATION**



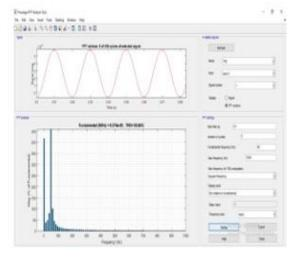
# C. SAG & SWELL PROBLEM



# D. CONTROL STRATEGY

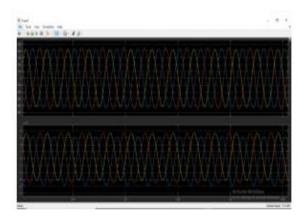


## E. THD BEFORE COMPENSATION



# G. AFTER COMPENSATION

INTERNATIONAL JOURNAL OF INNOVATIVE RESEARCH IN TECHNOLOGY 201



## XI. CONCLUSION

An improved WTI-DSTATCOM for medium-voltage Oreactive force pay. DSTATCOM is associated with the taps on the essential windings of the transformer to kill the assistant coupling transformer. This association type can expand the limit usage of transformer and gain a tradeoff between the voltage evaluations and current appraisals of DSTATCOM. The winding current appropriation is likewise examined by phasor chart. A changed nonlinear latency-based control is additionally introduced to control the DSTATCOM. The feasibility and viability of the proposed WTI-DSTATCOM framework have been checked by both recreation and lab model test results, in which it can accomplish a decent receptive force remuneration execution and quick unique reaction. The limit usage of the transformer is improved. Subsequently, it is a savvy answer for medium voltage responsive force pay.

#### REFERENCES

- N. G. Hingorani and L. Gyugyi, Understanding FACTS. Delhi, India: IEEE, 2001, Standard publishers' distributors.
- [2] Singh, R. Saha, A. Chandra, and K. AlHaddad, "Static synchronous compensators (STATCOM): A review," IET Power Electron., vol. 2, no. 4, pp. 297-324, 2009.
- [3] H. Akagi, H. Fujita, S. Yonetani, and Y. Kondo, "A 6.6-kV transformerless STATCOM based on a five-level diode clamped PWM converter: System design and experimentation of a 200-V 10kVA laboratory model," IEEE Trans. Ind.

Appl., vol. 44, no. 2, pp. 672-680, Mar./Apr. 2008.

- [4] Shukla, A. Ghosh, and A. Joshi, "Hysteresis current control operation of flying capacitor multilevel inverter and its application in shunt compensation of distribution systems," IEEE Trans. Power Del., vol. 22, no. 1, pp. 396-405, Jan. 2007.
- [5] H. Akagi, S. Inoue, and T. Yoshii, "Control and performance of a transformerless cascaded PWM STATCOM with star configuration," IEEE Trans. Ind. Appl., vol. 43, no. 4, pp. 1041-1049, Jul./Aug. 2007. Y. Liu, A. Q. Huang, W. Song, S. Bhattacharya, and G. Tan, "Small signal modelbased control strategy for balancing individual dc capacitor voltages in cascade multilevel inverter based STATCOM," IEEE Trans. Ind. Electron., vol. 56, no. 6, pp. 2259-2269, Jun. 2009.
- [6] H. P. Mohammadi and M. T. Bina, "A transformerless medium-voltage STATCOM topology based on extended modular multilevel converters," IEEE Trans. Power Electron., vol. 26, no. 5, pp. 1534-1545, May 2011.
- [7] X. Kou, K. A. Corzine, and M. W. Wielebski, "Overdistention operation of cascaded multilevel inverters," IEEE Trans. Ind. Appl., vol. 42, no. 3, pp. 817-824, May/Jun. 2006.
- [8] K. K. Mohaptra, K. Gopakumar, and V. T. Somasekhar, "A harmonic elimination and suppression scheme for an open-end winding induction motor drive," IEEE Trans. Ind. Electron., vol. 50, no. 6, pp. 1187-1198, Dec. 2003.
- [9] Y. Kawabata, N. Yahata, M. Horii, E. Egiogu, and T. Kawabata, "SVG using open winding transformer and two inverters," in Proc., 35th Annual IEEE Power Electron. Specialists Conf., 2004, pp. 3039-3044. S. Ponnaluri, J. K. Steinke, P. Steimer, S. Reichert, and B. Buchmann, "Design comparison and control of medum voltage STATCOM with novel twin converter topology," in Proc., 35th Annu. IEEE Power Electron. Specialists Conf., 2004, pp. 2546- 2550.
- [10] N. N. V. Surendra Babu, D. Apparao, and B. G. Fernandes, "Asymmetrical dc link voltage balance of a cascaded two-level inverter based STATCOM," in Proc., IEEE TENCON, 2010, pp. 483-488. IEEE Criteria for Class IE Electric Systems, IEEE Standard 141-1993. C. Schauder

and H. Mehta, "Vector analysis and control of advanced static VAr compensators," in Proc. Inst. Elect. Eng. C., Jul. 1993, vol. 140, no. 4, pp. 299305.

- [11] G. Holmes and T. A. Lipo, "IEEE series on power engineering," in Pulse Width Modulation for Power Converters: Principles and Practice. Piscataway, NJ, USA: IEEE, 2003.
- [12] Pichan M, Rastegar H. Sliding-mode control of four-leg inverter with fixed switching frequency for uninterruptible power supply applications. IEEE Transactions on Industrial Electronics 2017; 64 (8): 6805–6814. 10.1109/TIE.2017.2686346
- [13] Vikramsingh R. Parihar, Power Transformer Fault Protection using Artificial Neural Network, Journal of Electrical and Power System Engineering (MAT Journals), Volume 3, Issue 3, pp 1-5, Sept 2017
- [14] Wang G, Li Y. Parabolic PWM for current control of voltage-source converters (VSCs). IEEE Transactions on Industrial Electronics 2010; 57 (10): 3491–3496. 10.1109 / TIE.2009.2038342
- [15] Strzelecki, R., and Benysek, G., Power Electronics in Smart Electrical Energy Networks, London: Springer-Verlag, Chap.1., pp. 1–5, 2008.